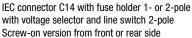
IEC Appliance Inlet C14 with Fuseholder 1- or 2-pole, Line Switch 2-pole and Voltage Selector







Snap-in version from front side



70° C

Description

- Panel mount :
- Screw-on version from front or rear side, snap-in version front side
- 4 Functions:

Appliance Inlet, Protection class I Line Switch, 2-pole Fuseholder with interchangeable fuse drawer for Fuse-links 5x20 mm or 6.3x32 mm , Voltage Selector Meets the requirements of IEC 60335-1 for appliances in unattended use. This includes the enhanced requirements of glow wire tests acc. to IEC 60695-2-12 and -13.

- Quick connect terminals 4.8 x 0.8 mm

See below:

Approvals and Compliances

Characteristics

- All single elements are already partially wiredFor added safety "Extra-Safe" fuse drawers are available
- Suitable for use in equipment according to IEC/UL 62368-1

Other versions on request

- Line switch, illuminated
- Line switch with other rocker marking
- Line switch 1-pole
- For protection class II

References

Alternative: version with line filter CG

pdf data sheet, html datasheet, General Product Information, Approvals, Distributor-Stock-Check, Accessories, Detailed request for product

Newly available variants corresponding to V-Lock mating cordset. The connector is equipped with a notch intended for use with the latching cordset. The cord latching system prevents against accidental removal of the cordset.

Technical Data

| Ratings IEC | 10A / 250VAC; 50Hz |
|-----------------------------|---|
| Ratings UL/CSA | 10A / 250 VAC; 60 Hz |
| Dielectric Strength | > 3 kVAC between L-N |
| | > 4 kVAC between L/N-PE |
| | (1 min/50 Hz) |
| Allowable Operation Tempe- | -25 °C to 70 °C |
| rature | |
| IP-Protection | front side IP40 acc. to IEC 60529 |
| Protection against electric | Suitable for appliances with protection |
| shock | class I acc. to IEC 61140 |
| Terminal | Quick connect terminals 4.8 x 0.8 mm |
| Panel Thickness S | Screw: max 8 mm |
| | Mounting screw torque max 0.5 Nm |
| | Snap-in: 1.5/2/2.5 mm |
| Material: Housing | Thermoplastic, black, UL 94V-0 |
| | |

| Appliance inlet/-outlet | C14 acc. to IEC 60320-1, UL 60320-1, CSA C22.2 no. 60320-1 (for cold conditions) pin-temperature 70 °C, 10A, Protection Class I |
|-----------------------------------|--|
| Fuseholder | 1-/2-pole, Shocksafe category PC2 acc. to IEC 60127-6, for fuse-links 5 x 20 / 6.3 x 32 mm |
| Rated Power Acceptance @ Ta 23 °C | 5 x 20: 2.5W (1 pole)/ 2W (2-pole) per pole 6.3 x 32: 3.15W (1 pole)/ 2.5W (2-pole) per pole |
| Power Acceptance @ Ta > 23°C | Admissible power acceptance at higher ambient temperature see derating curves |
| Line Switch | Rocker switch 2-pole, non-illuminated, acc. to IEC 61058-1 Technical Details |
| Voltage Selector | series-parallel, 4, 3 or 2 switch positions or usable as 2-pole change-over switch |

Approvals and Compliances

Detailed information on product approvals, code requirements, usage instructions and detailed test conditions can be looked up in Details about Approvals

SCHURTER products are designed for use in industrial environments. They have approvals from independent testing bodies according to national and international standards. Products with specific characteristics and requirements such as required in the automotive sector according to IATF 16949, medical technology according to ISO 13485 or in the aerospace industry can be offered exclusively with customer-specific, individual agreements by SCHURTER.

Approvals

The approval mark is used by the testing authorities to certify compliance with the safety requirements placed on electronic products. Approval Reference Type: KG

| Approval Logo | Certificates | Certification Body | Description |
|---------------|---------------|--------------------|------------------------------|
| 1 0 | VDE Approvals | VDE | Certificate Number: 40046766 |
| | UL Approvals | UL | UR File Number: E93617 |

Product standards

Product standards that are referenced

| Organization | Design | Standard | Description |
|--------------|-----------------------|-----------------------|---|
| <u>IEC</u> | Designed according to | IEC 60320-1 | Appliance couplers for household and similar general purposes |
| <u>IEC</u> | Designed according to | IEC 60127-6 | Miniature fuses. Part 6. Fuse-holders for miniature fuse-links |
| <u>IEC</u> | Designed according to | IEC 61058-1 | Switches for appliances. Part 1. General requirements |
| (I) | Designed according to | UL 60320-1 | Standard for Attachment Plugs and Receptacles |
| GFA Group | Designed according to | CSA C22.2 no. 60320-1 | General Use Receptacles, Attachment Plugs, and Similar Wiring Devices |

Application standards

Application standards where the product can be used

| Organization | Design | Standard | Description |
|--------------|--------------------------------|----------------|--|
| <u>IEC</u> | Designed for applications acc. | IEC/UL 62368-1 | Audio/video, information and communication technology equipment - Part 1: Safety requirements |
| <u>IEC</u> | Designed for applications acc. | IEC 60601-1 | Medical electrical equipment - Part 1: General requirements for basic safety and essential performance |
| <u>IEC</u> | Designed for applications acc. | IEC 60335-1 | Safety of electrical appliances for household and similar purposes. Meets the requirements for appliances in unattended use. This includes the enhanced requirements of glow wire tests acc. to IEC 60695-2-11 or -12 & -13. |

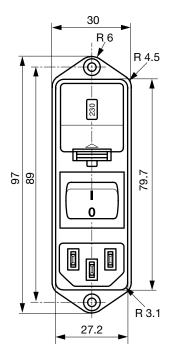
Compliances

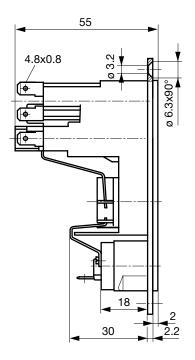
The product complies with following Guide Lines

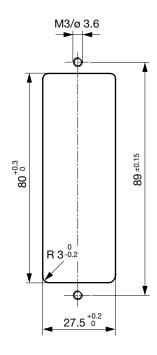
| Identification | Details | Initiator | Description |
|----------------|--------------------------------|-------------|--|
| C€ | CE declaration of conformity | SCHURTER AG | The CE marking declares that the product complies with the applicable requirements laid down in the harmonisation of Community legislation on its affixing in accordance with EU Regulation 765/2008. |
| UK CA | UKCA declaration of conformity | SCHURTER AG | The UKCA marking declares that the product complies with the applicable requirements laid down in the British Amendment of Regulation (EC) 765/2008. |
| RoHS | RoHS | SCHURTER AG | Directive RoHS 2011/65/EU, Amendment (EU) 2015/863 |
| © | China RoHS | SCHURTER AG | The law SJ / T 11363-2006 (China RoHS) has been in force since 1 March 2007. It is similar to the EU directive RoHS. |
| REACH | REACH | SCHURTER AG | On 1 June 2007, Regulation (EC) No 1907/2006 on the Registration, Evaluation, Authorization and Restriction of Chemicals 1 (abbreviated as "REACH") entered into force. |
| V -Lock | | SCHURTER AG | V-Lock system are based on a matching plug-dose combination. The connector is equipped with a notch intended for use with the latching cordset. The cord latching system prevents against accidental removal of the cordset. |
| 00 | White Paper Glow wire test | SCHURTER AG | Meets the requirements of IEC 60335-1 for appliances in unattended use. This includes the enhanced requirements of glow wire tests acc. to IEC 60695-2-11 or -12 &-13. |
| 9000 | Medical Equipment | SCHURTER AG | Suitable for use in medical equipment according to IEC/UL 60601-1 (1 MOOP, 1 MOPP) |

Dimensions [mm]

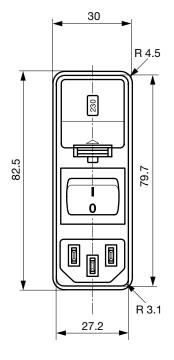
Screw-on mounting

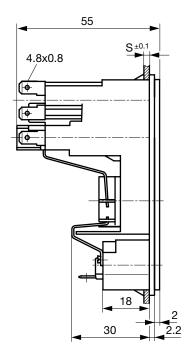


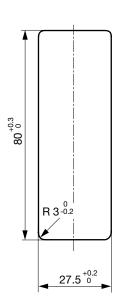




Snap-in mounting



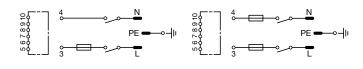




Diagrams

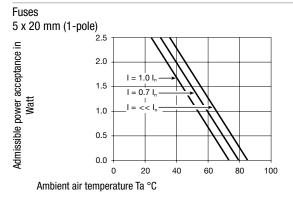
with partial wired

with partial wired



1-pole 2-pole

Derating Curves



Fuses
5 x 20 mm (2-pole, per pole)

2.0

1.5

1 = 1.0 I_n

1 = 0.7 I_n

1 = << I_n

1 = << I_n

Ambient air temperature Ta °C

Fuses $6.3 \times 32 \text{ mm (1-pole)}$...

2.5

2.0 $1 = 1.0 \text{ I}_n$ 1.5 $1 = 0.7 \text{ I}_n$ 1.0

Ambient air temperature Ta °C

Fuses 6.3 x 32 mm (2-pole, per pole) Admissible power acceptance in Watt per pole 2.0 I = 1.01.5 I = 0.7 I_n 1.0 0.5 0.0 20 40 80 100 60 Ambient air temperature Ta °C

All Variants

| Туре | Panel mounting | Panel Thickness s [mm] | Fuseholder | Line Switch | V-Lock | Order Number | |
|------|----------------|---------------------------|------------|---------------|--------|---------------|--|
| KG | Snap-in | 1.5 | 1-pole | Rocker switch | | KG16.5101.105 | |
| KG | Snap-in | 2 | 1-pole | Rocker switch | | KG16.5101.107 | |
| KG | Snap-in | 2.5 | 1-pole | Rocker switch | | KG16.5101.109 | |
| KG | Snap-in | 1.5 | 2-pole | Rocker switch | | KG10.6101.105 | |
| KG | Snap-in | 2 | 2-pole | Rocker switch | | KG10.6101.107 | |
| KG | Snap-in | 2.5 | 2-pole | Rocker switch | | KG10.6101.109 | |
| KG | Screw | - | 1-pole | Rocker switch | | KG16.5101.151 | |
| KG | Screw | - | 2-pole | Rocker switch | | KG10.6101.151 | |
| KG | Screw | - | 2-pole | Rocker switch | • | 3-121-063 | |

Most Popular.

Availability for all products can be searched real-time:https://www.schurter.com/en/Stock-Check/Stock-Check-SCHURTER

The fuse drawer is not included and must be ordered separately (see required accessory).

Packaging unit

20 Pcs

Required Accessory

Description



Fusedrawer 1

Fusedrawer for Fuse Links 5x20 mm resp. 6.3x32 mm

| 5 x 20, 2-pole | 4305.0001 |
|------------------|-----------|
| 5 x 20, 1-pole | 4305.0006 |
| 6.3 x 32, 2-pole | 4305.0011 |
| 6.3 x 32, 1-pole | 4305.0016 |



Jumper Wire 1 Connection with Stranded Cable

| Type A, 70 mm | 0881.0074 |
|----------------|-----------|
| Type A, 100 mm | 0881.0075 |
| Type B, 70 mm | 0881.0076 |
| Type B, 100 mm | 0881.0077 |

Voltage Selectors Insert 1 Voltage Selector Insert to KE, CE, KG, CG



| 3 or 4 switch positions | 4305.0048.00 |
|--|--------------|
| 1, 3 or 4 switch positions, 100, 120, 220, 240 | 4305.0048.01 |
| 3, 3 or 4 switch positions, 130, 110, 240, 220 | 4305.0048.02 |
| 2, 2 switch positions, 110, 220 | 4305.0048.03 |
| | |

Accessories



Assorted Covers

Rear Cover

0859.0109



RC320

Rear Cover for Power Entry Module



Cord retaining kits Cord retaining strain relief

4700.0001 Flat head, A

Mating Outlets/Connectors

Category / Description

Appliance Outlet Overview complete



| 4787, Mounting: Screw-on mounting, Appliance Outlet: IEC Solder terminals, 10 A, Suitable for appliances with protection class I | 4787 |
|--|------|
| 4788, Mounting: Snap-in version, Appliance Outlet: IEC Solder / Quick Connect, 10 A, Suitable for appliances with protection class I | 4788 |
| IEC Appliance Outlet F or H, Screw-on Mounting, Front Side, Solder, PCB or Quick-connect Terminal | 5091 |

Connector Overview complete



| 4782 Mounting: Power Cord, 3 x 1 mm² / 3 x 18 AWG, Cable, Connector: IEC C13 | 4782 |
|--|---------|
| 4785 Mounting: Power Cord, 3 x 1 mm ² / 3 x 18 AWG, Cable, Connector: IEC C13 | 4785 |
| 4300-06 Mounting: Power Cord, 3 x 1 $$ mm² / 3 x 18 AWG, Cable, Connector: IEC C13 | 4300-06 |
| 4781 Mounting: Power Cord, Cable, Connector: IEC C15 | 4781 |
| 4784 Mounting: Power Cord, 3 x 1 mm ² / 3 x 18 AWG, Cable, Connector: IEC C15 | 4784 |
| | |

Mating Outlets/Connectors shuttered



Connector Overview complete



Power Cord Overview complete

| VAC13KS, Overview, V-Lock cord retaining, diverse Connector IEC C13, diverse, black VAC13KS | |
|---|--|
|---|--|