

# Product change notification

PCN09-6-KSU



C&K components SAS - 1 rue Louis de la Verne B.P. 359 F-39105 Dole Cedex - FRANCE www.ck-components.com



# Document revision

Revision	Date	Description	Author
Α	04/05/09	Creation	Rodolphe GIE

C&K components SAS - 1 rue Louis de la Verne B.P. 359 F-39105 Dole Cedex - FRANCE www.ck-components.com



# Summary

1.	Purp	ose	. 4
2.	Char	nge definition	. 4
		Overview	
	2.2	Illustration	. 4
3.		nge impact and qualification method	
	3.1	Impact of changes	. 5
	3.2	Qualification method	. 6
4.	Appli	cation	. 7
	4.1	Overview	. 7
	4.2	Date of application	. 7
	4.3	Ordering, pricing and stock handling policy	. 7
	4.4	Customer qualification	. 7
5.	Ackn	owledgement	. 7
6.	Supp	oort	. 7
Δr	nnex 1.		۵

C&K components SAS - 1 rue Louis de la Verne B.P. 359 F-39105 Dole Cedex - FRANCE www.ck-components.com



#### 1. Purpose

C&K Components, as designer and manufacturer of micro-switches, is willing to provide continuous improvement on its products towards 0-default quality.

This continuous improvement work leads us to make a significant change on our KSU SPST detect switch: cancel the output terminal cut on each side. This will improve the molding of the housing, by reducing the plastic burrs in this area, as well as the process stability.

For our customers, this modification will also result in a better coplanarity of the terminals and better sealing against flux, which means less soldering issues.

## 2. Change definition

#### 2.1 Overview

#### Lead frame

- The central cut of each side output terminal is cancelled
- The output separation removal will make the terminal more rigid

## Housing

 The risk of plastic burrs will be decreased by making the overmolding easier around the terminals

#### Finish product

• The layout of the switch is modified: From 4 to 2 output connections

#### 2.2 Illustration

#### Central cut to be removed




Fig 1: picture with current central cut

Fig 2: picture with central cut removed

# **Call** components

C&K components SAS - 1 rue Louis de la Verne B.P. 359 F-39105 Dole Cedex - FRANCE www.ck-components.com



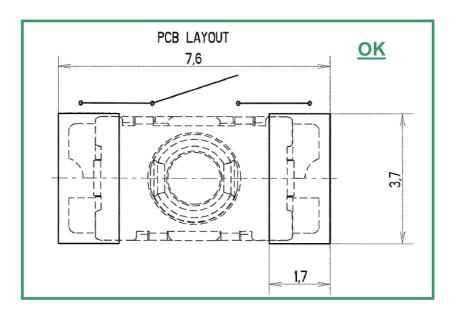
# 3. Change impact and qualification method

## 3.1 Impact of changes

The internal construction is not modified. Then <u>all environmental</u>, <u>electrical and mechanical</u> <u>characteristics remain unchanged</u>.

The contact type is still **SPST** making an electrical connection between right and left side.

The switch layout is modified with 2 output terminals instead of 4. The new design is only compatible with a 2 pads PCB layout. Compatibility with PCB layout has to be checked.



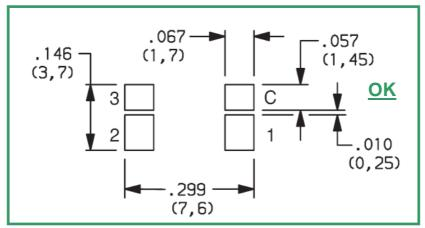


Fig 3: Current switch layout with 4 terminals and PCB layouts compatibility

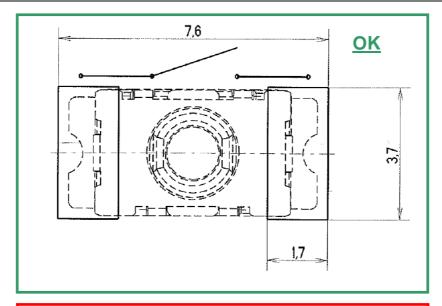
**Call** components

C&K components SAS - 1 rue Louis de la Verne B.P. 359 F-39105 Dole Cedex - FRANCE www.ck-components.com

Document subject to change without prior notice

Diffusion: no restriction





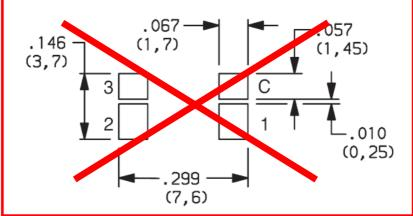


Fig 4: New switch layout with 2 terminals and PCB layout compatibility

The manufacturing & quality processes, location and procedures remain also unchanged.

# 3.2 Qualification method

As the modification is only impacting the soldering of the switch on the PCB, the qualification proceeds as follows:

- Soldering test
- Sealing against flux : Alcohol penetration test

# **Call** components

C&K components SAS - 1 rue Louis de la Verne B.P. 359 F-39105 Dole Cedex - FRANCE www.ck-components.com

Document subject to change without prior notice

Diffusion: no restriction



#### 4. Application

#### 4.1 Overview

The new lead frame including die cut will be introduced on the whole KSU family at the application date, depending on compatibility with customer PCB layout.

### 4.2 Date of application

- Customer PCN approval: June 15<sup>th</sup> 2009
- This modification to be implemented in production on July 13<sup>th</sup> 2009

# 4.3 Ordering, pricing and stock handling policy

- Ordering: P/N codes remain unchanged,
- Pricing: any pricing and other sales conditions remain valid.
- Stock handling: no obsolescence and no specification modification are applied on any P/N.
- No return or scrap for obsolescence will be accepted.

# 4.4 Customer qualification

\_

We recommend to our customers to carry on the necessary layout compatibility check and qualifications they feel necessary to make sure that they will be ready at the date of application. We haven't modified the product features to minimize the customer impact and make easier the modification acceptation. For any reason, if you evaluate that your acceptation will be released after the date of application, you have to notify C&K components at least 1 month before the application date, ie June 15<sup>th</sup> 2009. Without this notification, the change will be applied on any purchased products affected by the modification.

As no material modification is done, the IMDS data remain unchanged.

# 5. Acknowledgement

We recommend acknowledging this PCN with your requirements in terms of samples & qualification files no later than June 15<sup>th</sup> 2009 at the following email address: rodolphe.gie@coactive-tech.com.

# 6. Support

For any question, please contact your sales representative

C&K components SAS - 1 rue Louis de la Verne B.P. 359 F-39105 Dole Cedex - FRANCE www.ck-components.com



# Annex 1: Lab report



C&K components SAS - 1 rue Louis de la Verne B.P. 359 F-39105 Dole Cedex - FRANCE www.ck-components.com



# **C&K Components SAS.**

1 rue Louis de la Verne B.P. 359 F-39105 DOLE Cedex

Tél: +33 (0) 3 84 72 81 12 Fax: +33 (0) 3 84 72 95 92

# **LABORATORY**

# **TEST REPORT**

Report N°: 238-09C Date: 14-avr09 Page:	1/2
---	-----

Product				
Family	Sub-Family	Designation	Date code	Quantity
KSU		KSU 213W		

# **Purpose**

Validation of output terminal central cut removal

# Traceability

Batch 1: current parts with central cut (10 pces)

Batch 2: parts with terminal central cut removed (10 pces)

# **Test description**

## **Solderability**

Sealing against flux (colored alcohol penetration test)

Applicable Documents (Spec, norms)		
1 □ SPEC	PEC N°:	This SPEC is available on the EMATRIX System
2 Norm	Title :	
3 ☐ Other	Specify:	

	Contents			
Nº	Description	Page		
1	Heading	page 1		
2	photos			

# **General Conclusion**

Solderability: 3s at 245°C 

Nothing to notice on both batches

#### Colored alcohol penetration test:

- batch1 : the colored alcohol migrates on the contact areas (10/10 pces)
- batch 2 : alcohol penrates into the housing but do not reached the contact area (  $1/10\;\mathrm{pce}$  )

The removal of terminals central cut brings a significant improvement on sealing against flux. No change on the switch solderability.

Laboratory Technician	Laboratory Manager	Quality Director
Brigitte GRUET	Daniel PEQUEGNOT	Jérôme BROCHOT



# LABORATORY

TEST REPORT

Report N°:	238-09C
Date:	14-avr09

Page:	2/2
-------	-----



Title: témoin

# Comment: 10/10 pces with alcohol on the contact areas

Picture N°

Magnification

PICTURE 3

Sample Nº

Title :


Comment:

Picture N° Magnification Sample Nº

PICTURE 5

Title:

Comment:



Title: connexion shuntée

#### Comment:

1/10 pce with alcohol inside the switch but not on contact area

Picture N°	<u>Magnification</u>	Sample N°

# **PICTURE 4**

Title :

Comment:

Picture Nº Magnification Sample N°

#### PICTURE 6

Title:

Comment:

## Conclusion:

This test does not allow to determine the absolute sealing level but only to make a comparison between both designs