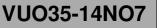


Standard Rectifier Module



3~ Rectifier Bridge

Part number VUO35-14NO7



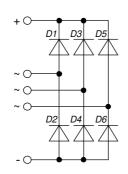
Phase out

| 3~ | | | | | |
|------------------|---|--------|--|--|--|
| Rectifier | | | | | |
| V_{RRM} | = | 1400 V | | | |
| I _{dav} | = | 35 A | | | |
| | = | 400 A | | | |



N E72873

20190201b



Features / Advantages:

- Package with DCB ceramic
- Improved temperature and power cycling
- Planar passivated chips
- Very low forward voltage drop
- Very low leakage current

Applications:

- Diode for main rectification
- For three phase bridge configurations
- Supplies for DC power equipment
- Input rectifiers for PWM inverter
- Battery DC power supplies
- Field supply for DC motors

Package: PWS-A

- Isolation Voltage: 3000 V~
- Industry standard outline
- RoHS compliant
- Easy to mount with two screws
- Base plate: Aluminium
- internally DCB isolatedAdvanced power cycling

Recommended replacement: VUO35-16NO7

Terms and Conditions of Usage

The data contained in this product data sheet is exclusively intended for technically trained staff. The user will have to evaluate the suitability of the product for the intended application and the completeness of the product data with respect to his application. The specifications of our components may not be considered as an assurance of component characteristics. The information in the valid application- and assembly notes must be considered. Should you require product information in excess of the data given in this product data sheet or which concerns the specific application of your product, please contact your local sales office.

Due to technical requirements our product may contain dangerous substances. For information on the types in question please contact your local sales office. Should you intend to use the product in aviation, in health or life endangering or life support applications, please notify. For any such application we urgently recommend

to perform joint risk and quality assessments;
the conclusion of quality agreements;

- to establish joint measures of an ongoing product survey, and that we may make delivery dependent on the realization of any such measures

IXYS reserves the right to change limits, conditions and dimensions.

Data according to IEC 60747and per semiconductor unless otherwise specified

© 2019 IXYS all rights reserved

LIXYS

VUO35-14NO7

Phase out

| Rectifier | | | | | Ratings | | | | |
|--------------------------|-----------------------------------|--|---------------------------------|------|---------|------|------------------|--|--|
| Symbol | Definition | Conditions | | min. | typ. | max. | Unit | | |
| V _{RSM} | max. non-repetitive reverse bloc | king voltage | $T_{VJ} = 25^{\circ}C$ | | | 1500 | V | | |
| V _{RRM} | max. repetitive reverse blocking | voltage | $T_{VJ} = 25^{\circ}C$ | | | 1400 | V | | |
| I _R | reverse current | $V_{R} = 1400 V$ | $T_{VJ} = 25^{\circ}C$ | | | 40 | μA | | |
| | | $V_{R} = 1400 V$ | $T_{vJ} = 150^{\circ}C$ | | | 1.5 | mA | | |
| V _F | forward voltage drop | I _F = 15 A | $T_{VJ} = 25^{\circ}C$ | | | 1.10 | V | | |
| | | I _F = 45 A | | | | 1.38 | V | | |
| | | I _F = 15 A | $T_{VJ} = 125 ^{\circ}C$ | | | 1.01 | V | | |
| | | $I_{F} = 45 \text{ A}$ | | | | 1.38 | V | | |
| DAV | bridge output current | T _c = 85°C | $T_{vJ} = 150 ^{\circ}\text{C}$ | | | 35 | A | | |
| | | rectangular d = ⅓ | | | | | | | |
| V _{F0} | threshold voltage | | $T_{VJ} = 150 ^{\circ}C$ | | | 0.80 | V | | |
| r _F | slope resistance } for power | loss calculation only | | | | 12.9 | mΩ | | |
| R _{thJC} | thermal resistance junction to ca | ase | | | | 4.2 | K/W | | |
| R _{thCH} | thermal resistance case to heats | sink | | | 0.6 | | K/W | | |
| P _{tot} | total power dissipation | | $T_c = 25^{\circ}C$ | | | 29 | W | | |
| | max. forward surge current | t = 10 ms; (50 Hz), sine | $T_{VJ} = 45^{\circ}C$ | | | 400 | Α | | |
| | | t = 8,3 ms; (60 Hz), sine | $V_{R} = 0 V$ | | | 430 | Α | | |
| | | t = 10 ms; (50 Hz), sine | T _{vj} = 150°C | | | 340 | Α | | |
| | | t = 8,3 ms; (60 Hz), sine | $V_{R} = 0 V$ | | | 365 | Α | | |
| l²t | value for fusing | t = 10 ms; (50 Hz), sine | $T_{VJ} = 45^{\circ}C$ | | | 800 | A ² s | | |
| | | t = 8,3 ms; (60 Hz), sine | $V_{R} = 0 V$ | | | 770 | A ² s | | |
| | | t = 10 ms; (50 Hz), sine | T _{vJ} = 150°C | | | 580 | A ² s | | |
| | | t = 8,3 ms; (60 Hz), sine | $V_{R} = 0 V$ | | | 555 | A²s | | |
| C | junction capacitance | $V_{R} = 400 \text{ V}; \text{ f} = 1 \text{ MHz}$ | $T_{VJ} = 25^{\circ}C$ | | 10 | | pF | | |

PHASE OUT

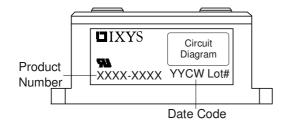
IXYS reserves the right to change limits, conditions and dimensions.

LIXYS

VUO35-14NO7

Phase out

| Package PWS-A | | | | | Ratings | | | |
|----------------------|--|-------------------|---|------|---------|------|------|--|
| Symbol | Definition | Conditions | | min. | typ. | max. | Unit | |
| I _{RMS} | RMS current | per terminal | | | | 100 | А | |
| \mathbf{T}_{v_J} | virtual junction temperature | | | -40 | | 150 | °C | |
| T _{op} | operation temperature | | | | | 125 | °C | |
| T _{stg} | storage temperature | | | -40 | | 125 | °C | |
| Weight | | | | | 100 | | g | |
| M _D | mounting torque | | | 1.25 | | 1.75 | Nm | |
| M _T | terminal torque | | | 1.25 | | 1.75 | Nm | |
| d _{Spp/App} | creepage distance on surface striking distance | topoo through oir | terminal to terminal | 6.5 | | | mm | |
| d _{Spb/Apb} | | stance through an | terminal to backside | 8.5 | | | mm | |
| | isolation voltage | t = 1 second | 50/60 Hz, RMS; I _{ISOL} ≤ 1 mA | 3000 | | | V | |
| | t = 1 minute | t = 1 minute | | 2500 | | | V | |



| Γ | Ordering | Ordering Number | Marking on Product | Delivery Mode | Quantity | Code No. |
|---|----------|-----------------|--------------------|---------------|----------|----------|
| | Standard | VUO35-14NO7 | VUO35-14NO7 | Box | 20 | 456640 |

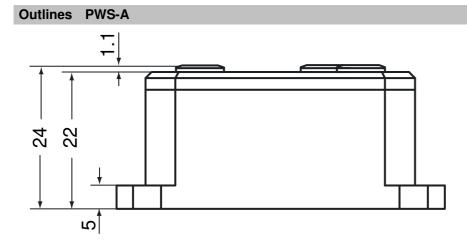
| Equiva | alent Circuits for | Simulation | * on die level | T _{vJ} = 150 °C |
|-----------------------|--------------------|------------|----------------|--------------------------|
| | - Ro- | Rectifier | | |
| V _{0 max} | threshold voltage | 0.8 | | V |
| $\mathbf{R}_{0 \max}$ | slope resistance * | 11.7 | | mΩ |

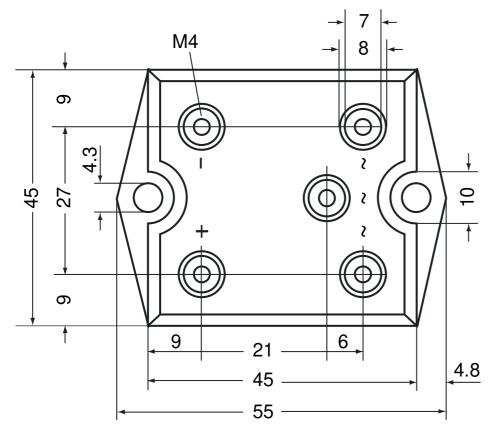
IXYS reserves the right to change limits, conditions and dimensions.

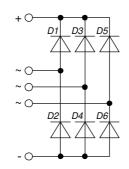
20190201b

VUO35-14NO7

Phase out







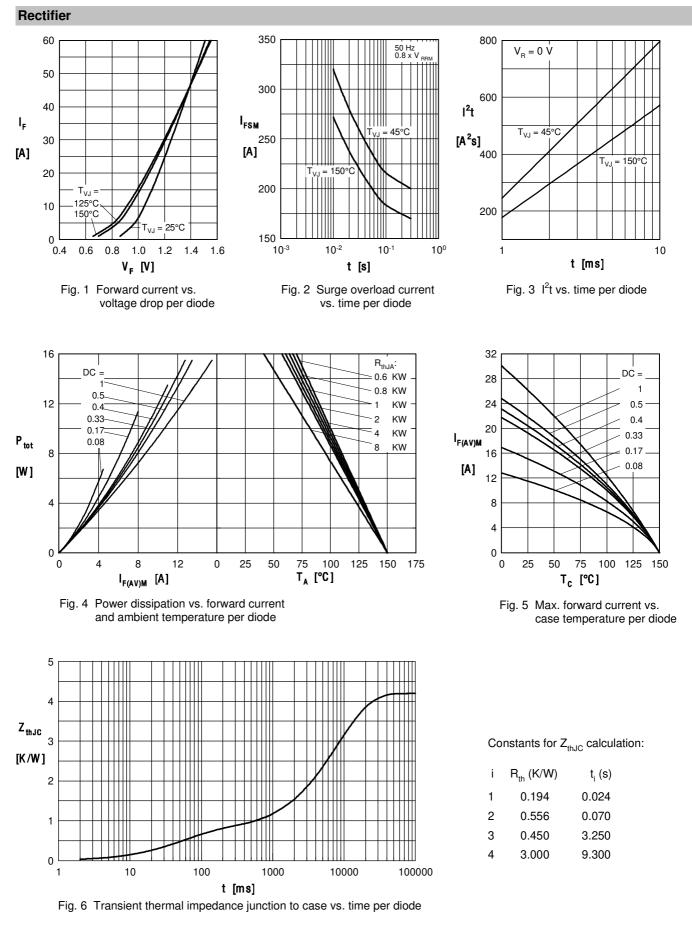
IXYS reserves the right to change limits, conditions and dimensions.

20190201b

LIXYS

VUO35-14NO7

Phase out



IXYS reserves the right to change limits, conditions and dimensions.