

Schottky Diode

DSB30C45PB

preliminary

| V _{RRM} | = | 45 V |
|------------------|-------------|--------|
| I _{FAV} | <i>=</i> 2x | 15 A |
| V- | = | 0.55 V |

High Performance Schottky Diode Low Loss and Soft Recovery Common Cathode

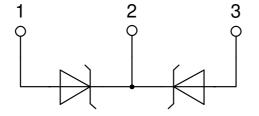
Part number

DSB30C45PB



Backside: cathode

20200127b



Features / Advantages:

- Very low Vf
- Extremely low switching losses
- Low Irm values
- Improved thermal behaviour
- High reliability circuit operation
 Low voltage peaks for reduced
- protection circuits
- Low noise switching

Applications:

- Rectifiers in switch mode power supplies (SMPS)
- Free wheeling diode in low voltage converters

Package: TO-220

- Industry standard outline
- RoHS compliant
- Epoxy meets UL 94V-0

Disclaimer Notice

Information furnished is believed to be accurate and reliable. However, users should independently evaluate the suitability of and test each product selected for their own applications. Littelfuse products are not designed for, and may not be used in, all applications. Read complete Disclaimer Notice at www.littelfuse.com/disclaimer-electronics.

IXYS reserves the right to change limits, conditions and dimensions.



DSB30C45PB

preliminary

| Schottky | / | | | | Rating | S | |
|--------------------------|------------------------------------|---|-------------------------|------|--------|------|------|
| Symbol | Definition | Conditions | | min. | typ. | max. | Unit |
| V _{RSM} | max. non-repetitive reverse block | ng voltage | $T_{VJ} = 25^{\circ}C$ | | | 45 | V |
| V _{RRM} | max. repetitive reverse blocking v | oltage | $T_{VJ} = 25^{\circ}C$ | | | 45 | V |
| I _R | reverse current, drain current | $V_{R} = 45 V$ | $T_{VJ} = 25^{\circ}C$ | | | 5 | mA |
| | | $V_{R} = 45 V$ | $T_{vJ} = 100^{\circ}C$ | | | 50 | mA |
| V _F | forward voltage drop | I _F = 15 A | $T_{VJ} = 25^{\circ}C$ | | | 0.59 | V |
| | | $I_{F} = 30 \text{ A}$ | | | | 0.83 | V |
| | | I _F = 15 A | T _{vJ} = 125°C | | | 0.55 | V |
| | | $I_{F} = 30 \text{ A}$ | | | | 0.80 | V |
| I FAV | average forward current | T _c = 130°C | T _{vJ} = 150°C | | | 15 | A |
| | | rectangular d = 0.5 | | | | | |
| V _{F0} | threshold voltage | | T _{vJ} = 150°C | | | 0.31 | V |
| r _F | slope resistance } for power lo | oss calculation only | | | | 15.5 | mΩ |
| R _{thJC} | thermal resistance junction to cas | e | | | | 1.75 | K/W |
| R _{thCH} | thermal resistance case to heatsir | nk | | | 0.5 | | K/W |
| P _{tot} | total power dissipation | | $T_c = 25^{\circ}C$ | | | 70 | W |
| | max. forward surge current | t = 10 ms; (50 Hz), sine; $V_{R} = 0 V$ | $T_{vJ} = 45^{\circ}C$ | | | 340 | A |
| C | junction capacitance | $V_{R} = 5V f = 1 MHz$ | $T_{VJ} = 25^{\circ}C$ | | 497 | | pF |

IXYS reserves the right to change limits, conditions and dimensions.

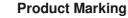
20200127b

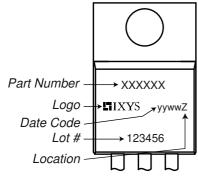


DSB30C45PB

preliminary

| Package | TO-220 | | | Rating | s | |
|------------------|------------------------------|----------------|------|--------|------|------|
| Symbol | Definition | Conditions | min. | typ. | max. | Unit |
| | RMS current | per terminal " | | | 35 | Α |
| T _{vj} | virtual junction temperature | | -55 | 5 | 150 | °C |
| T _{op} | operation temperature | | -55 | 5 | 125 | °C |
| T _{stg} | storage temperature | | -55 | j | 150 | °C |
| Weight | | | | 2 | | g |
| M _D | mounting torque | | 0.4 | Ļ | 0.6 | Nm |
| F _c | mounting force with clip | | 20 |) | 60 | Ν |





Part description

- D = Diode
- S = Schottky Diode B = ultra low VF
- 30 = Current Rating [A]
- C = Common Cathode
- 45 = Reverse Voltage [V]
- PB = TO-220AB (3)

| Ordering | Ordering Number | Marking on Product | Delivery Mode | Quantity | Code No. |
|----------|-----------------|--------------------|---------------|----------|----------|
| Standard | DSB30C45PB | DSB30C45PB | Tube | 50 | 504148 |

| Similar Part | Package | Voltage class |
|--------------|--------------|---------------|
| DSB30C45HB | TO-247AD (3) | 45 |

| Equiva | lent Circuits for | Simulation | * on die level | $T_{VJ} = 150^{\circ}C$ |
|------------------------------|--------------------|------------|----------------|-------------------------|
| | R_₀ | Schottky | | |
| V _{0 max} | threshold voltage | 0.31 | | V |
| $\mathbf{R}_{0 \text{ max}}$ | slope resistance * | 12.4 | | mΩ |

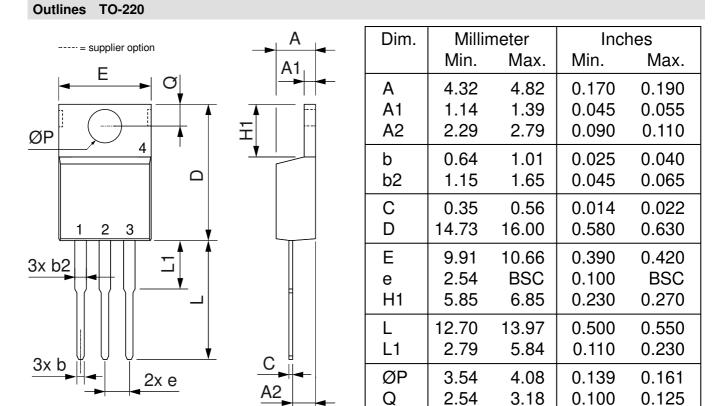
IXYS reserves the right to change limits, conditions and dimensions.

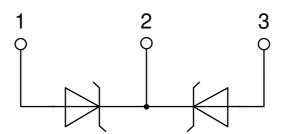
20200127b



DSB30C45PB

preliminary





IXYS reserves the right to change limits, conditions and dimensions.

20200127b