

10A, 100V Low V_F Schottky Barrier Rectifier

FEATURES

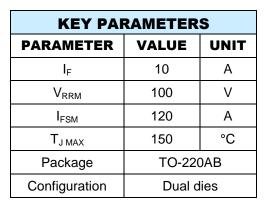
- AEC-Q101 qualified available
- Low power loss, high efficiency
- Guard ring for overvoltage protection
- High surge current capability
- RoHS Compliant
- Halogen-free according to IEC 61249-2-21

APPLICATIONS

- Switching mode power supply (SMPS)
- Adapters
- DC to DC converters

MECHANICAL DATA

- Case: TO-220AB
- Molding compound meets UL 94V-0 flammability rating
- Terminal: Matte tin plated leads, solderable per J-STD-002
- Mounting torque: 0.56 N·m maximum
 Meet JESD 201 class 2 whisker test
- Polarity: As marked
- Weight: 1.90g (approximately)



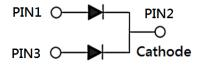








TO-220AB



ABSOLUTE MAXIMUM RATINGS (T _A = 25°C unless otherwise noted)					
PARAMETER	SYMBOL	MBR10L100CT	UNIT		
Marking code on the device		MBR10L100CT			
Repetitive peak reverse voltage	V_{RRM}	100	V		
Reverse voltage, total rms value	$V_{R(RMS)}$	70	V		
Forward current	I _F	10	А		
Surge peak forward current, 8.3ms single half sine wave superimposed on rated load	I _{FSM}	120	А		
Peak repetitive reverse surge current ⁽¹⁾	I _{RRM}	1	Α		
Peak repetitive forward current (Rated V _R , Square wave, 20KHz)	I _{FRM}	10	А		
Critical rate of rise of off-state voltage	dv/dt	10,000	V/µs		
Junction temperature	TJ	-55 to +150	°C		
Storage temperature	T _{STG}	-55 to +150	°C		

Notes:

1. $tp = 2.0\mu s$, 1.0KHz



THERMAL PERFORMANCE				
PARAMETER	SYMBOL	TYP	UNIT	
Junction-to-case thermal resistance	R _{eJC}	2.8	°C/W	

ELECTRICAL SPECIFICATIONS (T _A = 25°C unless otherwise noted)					
PARAMETER	CONDITIONS	SYMBOL	TYP	MAX	UNIT
Forward voltage per diode ⁽¹⁾	$I_F = 5A, T_J = 25^{\circ}C$	V_{F}	0.73	0.76	V
	$I_F = 10A, T_J = 25^{\circ}C$		0.82	0.85	V
	I _F = 5A, T _J = 125°C		0.59	0.65	V
	$I_F = 10A, T_J = 125$ °C		0.66	0.71	V
Reverse current @ rated V _R per diode ⁽²⁾	T _J = 25°C	· I _R	-	20	μA
	T _J = 125°C		-	15	mA

Notes:

- 1. Pulse test with PW = 0.3ms
- 2. Pulse test with PW = 30ms

ORDERING INFORMATION			
ORDERING CODE ⁽¹⁾	PACKAGE	PACKING	
MBR10L100CT	TO-220AB	50 / Tube	
MBR10L100CTH	TO-220AB	50 / Tube	

Notes:

1. "H" means AEC-Q101 qualified



CHARACTERISTICS CURVES

 $(T_A = 25^{\circ}C \text{ unless otherwise noted})$

Fig.1 Forward Current Derating Curve

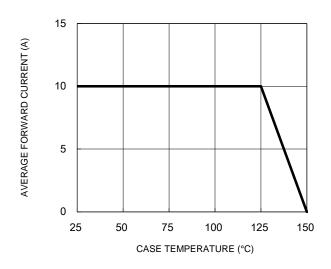


Fig.3 Typical Reverse Characteristics

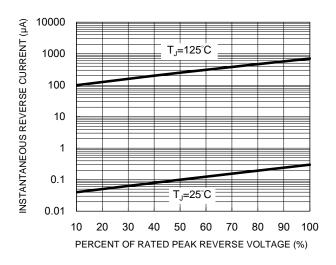


Fig.2 Typical Junction Capacitance

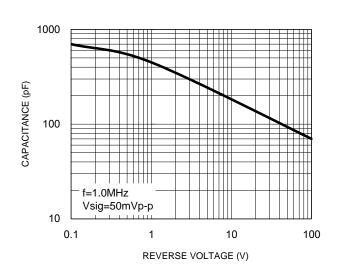


Fig.4 Typical Forward Characteristics

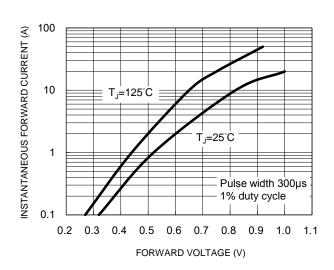
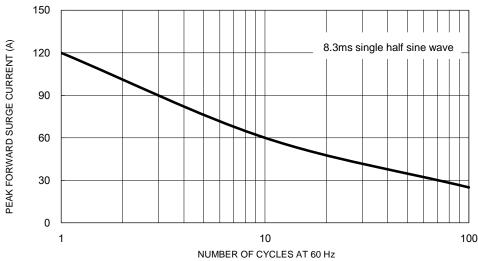


Fig.5 Maximum Non-Repetitive Forward Surge Current



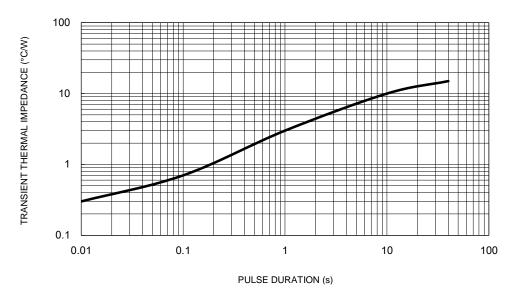
3



CHARACTERISTICS CURVES

 $(T_A = 25^{\circ}C \text{ unless otherwise noted})$

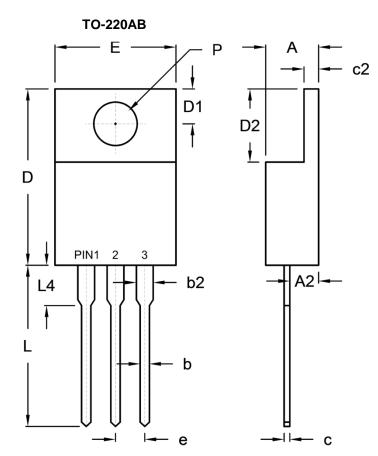
Fig.6 Typical Transient Thermal Impedance







PACKAGE OUTLINE DIMENSIONS



DIM.	Unit	Unit (mm)		Unit (inch)	
DINI.	Min.	Max.	Min.	Max.	
Α	4.42	4.76	0.174	0.187	
A2	2.20	2.80	0.087	0.110	
b	0.68	0.94	0.027	0.037	
b2	1.14	1.77	0.045	0.070	
С	0.35	0.64	0.014	0.025	
c2	1.14	1.40	0.045	0.055	
D	14.60	16.00	0.575	0.630	
D1	2.62	3.44	0.103	0.135	
D2	5.84	6.86	0.230	0.270	
E	-	10.50	-	0.413	
е	2.41	2.67	0.095	0.105	
L	13.19	14.79	0.519	0.582	
L4	2.80	4.20	0.110	0.165	
Р	3.54	4.00	0.139	0.157	

MARKING DIAGRAM



P/N = Marking Code = Green Compound G

YWW = Date Code F = Factory Code



Taiwan Semiconductor

Notice

Specifications of the products displayed herein are subject to change without notice. TSC or anyone on its behalf assumes no responsibility or liability for any errors or inaccuracies.

Purchasers are solely responsible for the choice, selection, and use of TSC products and TSC assumes no liability for application assistance or the design of Purchasers' products.

Information contained herein is intended to provide a product description only. No license, express or implied, to any intellectual property rights is granted by this document. Except as provided in TSC's terms and conditions of sale for such products, TSC assumes no liability whatsoever, and disclaims any express or implied warranty, relating to sale and/or use of TSC products including liability or warranties relating to fitness for a particular purpose, merchantability, or infringement of any patent, copyright, or other intellectual property right.

The products shown herein are not designed for use in medical, life-saving, or life-sustaining applications. Customers using or selling these products for use in such applications do so at their own risk and agree to fully indemnify TSC for any damages resulting from such improper use or sale.