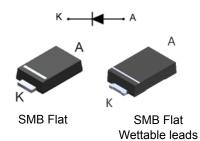


Automotive high voltage ultrafast rectifier



Features

- AEC-Q101 qualified
- Very low conduction losses
- · Negligible switching losses
- Low forward and reverse recovery times
- · High junction temperature
- ECOPACK2 or ECOPACK3 compliant component on demand

Description

The STTH208-Y, which is using ST's new 1000 V planar technology, is especially suited for switching mode base drive and transistor circuits.

The device is also intended for use as a free-wheeling diode in power supplies and other power switching applications in automotive K functions.



Product status link STTH208-Y

Product summary			
I _{F(AV)}	2 A		
V _{RRM}	800 V		
T _j (max.)	175 °C		
V _F (typ.)	0.89 V		
T _{rr} (typ.)	53 ns		



1 Characteristics

Table 1. Absolute ratings (limiting values at T_i = 25 °C, unless otherwise specified)

Symbol	Para	meter	Value	Unit
V _{RRM}	Repetitive peak reverse	Repetitive peak reverse voltage		V
I _{F(AV)}	Average forward current	11=120 C 0 = 0.5		А
I _{FSM}	Forward surge current	t _p = 8.3 ms	30	A
T _{stg}	Storage temperature ran	Storage temperature range		°C
T _j ⁽¹⁾	Operating temperature r	Operating temperature range		°C

^{1.} $(dP_{tot}/dT_j) < (1/R_{th(j-a)})$ condition to avoid thermal runaway for a diode on its own heatsink.

Table 2. Thermal resistance

Symbol	Parameter	Value	Unit
R _{th(j-l)}	Junction to lead	18	°C/W

Table 3. Static electrical characteristic

Symbol	Parameter	Test conditions		Min.	Тур.	Max.	Unit
L (1) Deverse legices assument		T _j = 25 °C	V _R =V _{RRM}	-		5	μA
I _R ⁽¹⁾ Reverse leakage current	T _j = 125 °C	-		1	50		
V _F ⁽²⁾ Forward voltage drop		T _j = 25 °C	I _E =2 A	-		1.55	V
v F.	Forward voltage drop	T _j = 150 °C	1F-2 A	-	0.89	1.25	V

^{1.} Pulsetest: $tp = 5 \text{ ms}, \delta < 2\%$

To evaluate the conduction losses use the following equation:

$$P = 1.05 \times I_{F(AV)} + 0.10 I_{F^2(RMS)}$$

Table 4. Dynamic electrical characteristics

Symbol	Parameter	Test conditions			Тур.	Max.	Unit
t _{rr}	Reverse recovery time	T _j = 25 °C	I _F =0.5 A; I _{rr} =0.25 A; I _R =1 A	-	53	75	no
t _{fr}	Forward recovery time	T;= 25 °C	I _F =2 A; dI _{F/dt} = 50 A/μs; V _{FR} =1.9 V	-		200	ns
V _{FP}	Forward recovery voltage	1j-25 C		-	6	9	V

DS10083 - Rev 2 page 2/8

^{2.} Pulsetest: $tp = 380 \mu s$, $\delta < 2\%$



0.5

1.1 Electrical characteristics (curves)

Figure 1. Average forward power dissipation versus average forward current $3.5 \frac{\mathsf{PF}(\mathsf{AV})(\mathsf{W})}{3.0} \\ \hline 3.5 \frac{\mathsf{PF}(\mathsf{AV})(\mathsf{W})}{5 = 0.05} \\ \hline 5 = 0.1 \\ \hline 5 = 0.2 \\ \hline 5 = 0.5 \\ \hline 6 = 0.5 \\ \hline 6 = 1 \\ \hline 1.5 \\ \hline 1.0 \\ \hline$

100.00 IF(A)
10.00 T_{1 = 150°C}
1.00 T_{1 = 28°C}
0.10 V_F(V)
0.01 0.0 0.2 0.4 0.6 0.8 1.0 1.2 1.4 1.6 1.8 2.0

Figure 3. Forward voltage drop versus forward current (maximum values)

0.8

 $I_{F(AV)}(A)$

1.2

ō=tp/T

2.0

1.6

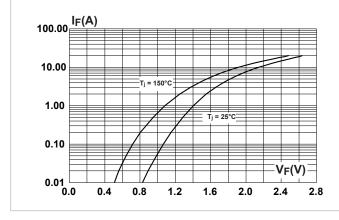


Figure 4. Relative variation of thermal impedance junction to lead versus pulse duration

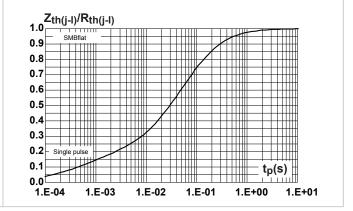


Figure 5. Junction capacitance versus reverse voltage applied (typical values)

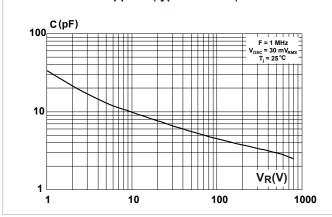
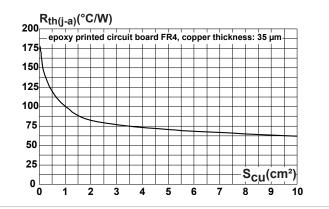


Figure 6. Thermal resistance junction to ambient versus copper surface under each lead



DS10083 - Rev 2 page 3/8



Package information

In order to meet environmental requirements, ST offers these devices in different grades of ECOPACK packages, depending on their level of environmental compliance. ECOPACK specifications, grade definitions and product status are available at: www.st.com. ECOPACK is an ST trademark.

2.1 SMB Flat package information

- Epoxy meets UL94, V0
- Lead-free package

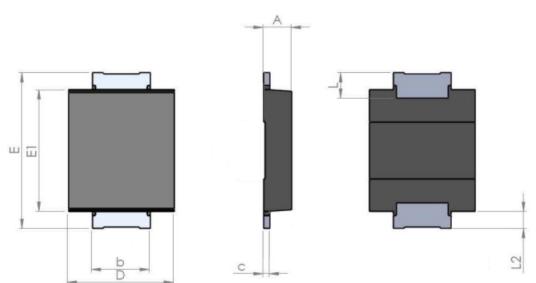


Figure 7. SMB Flat package outline

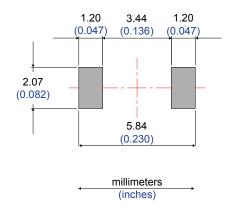
Table 5. SMB Flat mechanical data

	Dimensions					
Ref.		Millimeters				
	Min.	Тур.	Max.	Min.	Тур.	Max.
Α	0.90		1.10	0.035		0.043
b	1.95		2.20	0.077		0.087
С	0.15		0.40	0.006		0.016
D	3.30		3.95	0.130		0.156
Е	5.10		5.60	0.200		0.220
E1	4.05		4.60	0.159		0.181
L	0.75		1.50	0.030		0.060
L2		0.60			0.024	

DS10083 - Rev 2 page 4/8



Figure 8. Footprint recommendations, dimensions in mm (inches)



DS10083 - Rev 2 page 5/8



3 Ordering information

Order code	Marking	Package	Weight	Base qty.	Delivery mode
STTH208UFY	F208Y	SMBflat	50mg	5000	Tape and reel

DS10083 - Rev 2 page 6/8



Revision history

Table 6. Document revision history

Date	Version	Changes
04-Feb-2014	1	Initial release.
01-Mar-2022	2	Updated Section 2.1 SMB Flat package information.

DS10083 - Rev 2 page 7/8



IMPORTANT NOTICE - READ CAREFULLY

STMicroelectronics NV and its subsidiaries ("ST") reserve the right to make changes, corrections, enhancements, modifications, and improvements to ST products and/or to this document at any time without notice. Purchasers should obtain the latest relevant information on ST products before placing orders. ST products are sold pursuant to ST's terms and conditions of sale in place at the time of order acknowledgment.

Purchasers are solely responsible for the choice, selection, and use of ST products and ST assumes no liability for application assistance or the design of purchasers' products.

No license, express or implied, to any intellectual property right is granted by ST herein.

Resale of ST products with provisions different from the information set forth herein shall void any warranty granted by ST for such product.

ST and the ST logo are trademarks of ST. For additional information about ST trademarks, please refer to www.st.com/trademarks. All other product or service names are the property of their respective owners.

Information in this document supersedes and replaces information previously supplied in any prior versions of this document.

© 2022 STMicroelectronics – All rights reserved

DS10083 - Rev 2 page 8/8