
# **401CMQ SERIES**



Technical Data Data Sheet N1224, Rev C



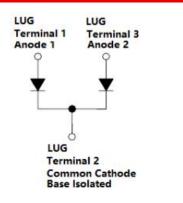
# 401CMQ035/401CMQ040/401CMQ045 SCHOTTKY RECTIFIER



### Features

- 175℃ T<sub>J</sub> operation
- Center tap module
- High purity, high temperature epoxy encapsulation for
- enhanced mechanical strength and moisture resistance
- Low forward voltage drop
- High frequency operation
- Guard ring for enhanced ruggedness and long term reliability
- Baseplate: Nickel plated; Terminals: Nickel plated
- This is a Pb Free Device
- All SMC parts are traceable to the wafer lot
- Additional testing can be offered upon request

### **Circuit Diagram**



## Applications

- High current switching power supply
- Plating power supply
- Free-Wheeling diodes
- Reverse battery protection
- Converters
- UPS System
- Welding

### **Maximum Ratings:**

Characteristics	Symbol	Condition	Max.		Units	
Peak Repetitive Reverse Voltage	V <sub>RRM</sub>	-	35	401CMQ035		
Working Peak Reverse Voltage	VRWM		40 401CMQ040		V	
DC Blocking Voltage	VR		45	401CMQ045	7	
Average Rectified Forward Current	I <sub>F(AV)</sub>	50% duty cycle @T <sub>c</sub> =116°C, rectangular wave form	200(Per Leg)		A	
			400(Per Device)			
Peak One Cycle Non-Repetitive Surge Current (Per Leg)	I <sub>FSM</sub>	8.3 ms, half Sine pulse	4140		Α	
Non-Repetitive Avalanche Energy(Peg Leg)	E <sub>AS</sub>	TJ=25℃,I <sub>AS</sub> =40A,L=0.34mH	270		mJ	
Repetitive Avalanche Current (Peg Leg)	I <sub>AR</sub>	Current decaying linearly to zero in 1 $\mu$ sec Frequency limited by T <sub>J</sub> max. V <sub>A</sub> =1.5×V <sub>R</sub> typical	40		A	

• China - Germany - Korea - Singapore - United States •

http://www.smc-diodes.com - sales@ smc-diodes.com •



#### Technical Data Data Sheet N1224, Rev C

# **401CMQ SERIES**

RoHS 😥

## **Electrical Characteristics:**

Characteristics	Symbol	Condition	Тур.	Max.	Units
Forward Voltage Drop(Per Leg)*	V <sub>F1</sub>	@ 200A, Pulse, T <sub>J</sub> = 25 °C @ 400A, Pulse, T <sub>J</sub> = 25 °C	0.56 0.67	0.67 0.78	V
	V <sub>F2</sub>	@ 200A, Pulse, T <sub>J</sub> = 125 °C @ 400A, Pulse, T <sub>J</sub> = 125 °C	0.50 0.60	0.56 0.68	V
Reverse Current(Per Leg)*	I <sub>R1</sub>	$@V_R = rated V_{R, T_J} = 25 \ ^{\circ}C$	0.2	20	mA
	I <sub>R2</sub>	$@V_R = rated V_{R,} T_J = 125 \circ C$	100	180	mA
Junction Capacitance(Per leg)	Ст	@V <sub>R</sub> = 5V, T <sub>C</sub> = 25 °C f <sub>SIG</sub> = 1MHz	8600	10300	pF
Voltage Rate of Change	dv/dt	-	-	10,000	V/μs

\* Pulse width < 300 μs, duty cycle < 2%

## **Thermal-Mechanical Specifications:**

Characteristics	Symbol	Condition	Specifi	Units	
Junction Temperature	TJ	-	-55 to +175		°C
Storage Temperature	T <sub>stg</sub>	-	-55 to +175		°C
Typical Thermal Resistance Junction to Case(Per leg)	$R_{ ext{ heta}JC}$	DC operation	0.40		°C/W
Typical Thermal Resistance Junction to Case(Per package)	$R_{ ext{ heta}JC}$	DC operation	0.20		°C/W
Typical Thermal Resistance, case to Heat Sink	$R_{ hetacs}$	Mounting surface, smooth and greased	0.10		°C/W
Mounting Torque	T <sub>M</sub>	-	Mounting Torque Terminal Torque	24(min) 35(max) 35(min) 46(max)	Kg-cm
Approximate Weight	wt	-	79		g
Case Style	PRM4 Isolated				

• http://www.smc-diodes.com - sales@ smc-diodes.com •



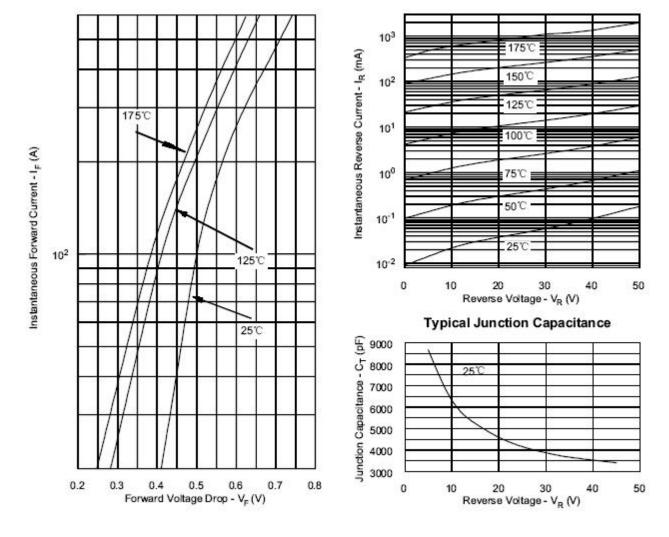
## **401CMQ SERIES**

Technical Data Data Sheet N1224, Rev C



### **Ratings and Characteristics Curves**

#### **Typical Forward Characteristics**



### Typical Reverse Characteristics

China - Germany - Korea - Singapore - United States http://www.smc-diodes.com - sales@ smc-diodes.com -



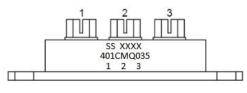
# **401CMQ SERIES**

#### Technical Data Data Sheet N1224, Rev C

RoHS 🗭

Mechanical Dimensions PRM4 Isolated(Millimeters/Inches) 81.28 (3.200) 78.74 (3.100) 41.28(1.625) 38.74(1.525) 20.32(0.800) 17.78(0.700) 2X 0 7.49(0.295) 6.99(0.275) 36.83(1.450) 24.59 (0.968) 34.29(1.350) 19.51(0.768) 64.77(2.550) 60.96(2.400) 1/4-20 SLOTTED HEX 1 3 2 U U U 23.55(0.927) 17.56(0.770) 17.00(0.669) 16.15(0.636) 3.68(0.145) 3.02(0.119) 92.71(3.650) 90.17(3.550)

## Marking Diagram



Where XXXX is YYWW

401CMQ035	= Part name
SS	= SS
YY	= Year
ww	= Week

Cautions: Molding resin Epoxy resin UL:94V-0

## **Ordering Information**

Device	Package	Shipping
401CMQ SERIES	PRM4 Isolated (Pb-Free)	9 pcs/box

For information on tape and reel specifications, including part orientation and tape sizes, please refer to our tape and reel packaging specification.

http://www.smc-diodes.com - sales@ smc-diodes.com •



#### Technical Data Data Sheet N1224, Rev C

# 401CMQ SERIES



#### DISCLAIMER:

1- The information given herein, including the specifications and dimensions, is subject to change without prior notice to improve product characteristics. Before ordering, purchasers are advised to contact the SMC Diode Solutions sales department for the latest version of the datasheet(s).

2- In cases where extremely high reliability is required (such as use in nuclear power control, aerospace and aviation, traffic equipment, medical equipment, and safety equipment), safety should be ensured by using semiconductor devices that feature assured safety or by means of users' fail-safe precautions or other arrangement.

3- In no event shall SMC Diode Solutions be liable for any damages that may result from an accident or any other cause during operation of the user's units according to the datasheet(s). SMC Diode Solution assumes no responsibility for any intellectual property claims or any other problems that may result from applications of information, products or circuits described in the datasheets.
4- In no event shall SMC Diode Solutions be liable for any failure in a semiconductor device or any secondary damage resulting from use at a value exceeding the absolute maximum rating.

5- No license is granted by the datasheet(s) under any patents or other rights of any third party or SMC Diode Solutions.
 6- The datasheet(s) may not be reproduced or duplicated, in any form, in whole or part, without the expressed written permission of SMC Diode Solutions.

7- The products (technologies) described in the datasheet(s) are not to be provided to any party whose purpose in their application will hinder maintenance of international peace and safety nor are they to be applied to that purpose by their direct purchasers or any third party. When exporting these products (technologies), the necessary procedures are to be taken in accordance with related laws and regulations..

http://www.smc-diodes.com - sales@ smc-diodes.com •