Zener Voltage Regulators

500 mW SOD-523, Standard Tolerance Series

MM5ZxxxT1G Series, SZMM5ZxxxT1G Series

This series of Zener diodes is packaged in a SOD-523 surface mount package. They are designed to provide voltage regulation protection and are especially attractive in situations where space is at a premium. They are well suited for applications such as cellular phones, hand held portables, and high density PC boards.

Specification Features:

- Standard Zener Breakdown Voltage Range 2.4 V to 75 V
- Standard Tolerance Series
- Steady State Power Rating of 500 mW
- Small Body Outline Dimensions:
 0.047" x 0.032" (1.20 mm x 0.80 mm)
 Low Body Height: 0.028" (0.7 mm)
- ESD Rating of Class 3 (> 16 kV) per Human Body Model
- SZ Prefix for Automotive and Other Applications Requiring Unique Site and Control Change Requirements; AEC-Q101 Qualified and PPAP Capable
- These Devices are Pb-Free and are RoHS Compliant*

Mechanical Characteristics:

CASE: Void-free, transfer-molded, thermosetting plastic

Epoxy Meets UL 94 V-0

LEAD FINISH: 100% Matte Sn (Tin)

MOUNTING POSITION: Any

QUALIFIED MAX REFLOW TEMPERATURE: 260°C

Device Meets MSL 1 Requirements

MAXIMUM RATINGS

Rating	Symbol	Max	Unit
Total Device Dissipation FR-4 Board, (Note 1) @ T _A = 25°C Derate above 25°C	P _D	500 4.0	mW mW/°C
Thermal Resistance, Junction-to-Ambient (Note 1)	$R_{\theta JA}$	250	°C/W
Junction and Storage Temperature Range	T _J , T _{stg}	-65 to +150	°C

Stresses exceeding those listed in the Maximum Ratings table may damage the device. If any of these limits are exceeded, device functionality should not be assumed, damage may occur and reliability may be affected.

1. FR-4 printed circuit board, single-sided copper, mounting pad 1 cm².

*For additional information on our Pb-Free strategy and soldering details, please download the ON Semiconductor Soldering and Mounting Techniques Reference Manual, SOLDERRM/D.



ON Semiconductor®

www.onsemi.com



SOD-523 CASE 502 STYLE 1



MARKING DIAGRAM



XX = Specific Device Code
M = Date Code*

= Pb-Free Package(Note: Microdot may be in either location)

*Date Code orientation may vary depending upon manufacturing location.

ORDERING INFORMATION

Device	Package	Shipping [†]
MM5ZxxxT1G	SOD-523 (Pb-Free)	3,000 / Tape & Reel
SZMM5ZxxxT1G	SOD-523 (Pb-Free)	3,000 / Tape & Reel
MM5ZxxxT5G	SOD-523 (Pb-Free)	8,000 / Tape & Reel
SZMM5ZxxxT5G	SOD-523 (Pb-Free)	8,000 / Tape & Reel

†For information on tape and reel specifications, including part orientation and tape sizes, please refer to our Tape and Reel Packaging Specifications Brochure, BRD8011/D.

DEVICE MARKING INFORMATION

See specific marking information in the device marking column of the Electrical Characteristics tables starting on page 3 of this data sheet

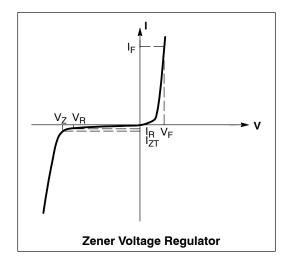
MM5ZxxxT1G Series, SZMM5ZxxxT1G Series

ELECTRICAL CHARACTERISTICS

 $(T_A = 25^{\circ}C \text{ unless otherwise noted,})$

 $V_F = 0.9 \text{ V Max.} @ I_F = 10 \text{ mA for all types})$

Symbol	Parameter		
VZ	Reverse Zener Voltage @ I _{ZT}		
I _{ZT}	Reverse Current		
Z _{ZT}	Maximum Zener Impedance @ I _{ZT}		
I _{ZK}	Reverse Current		
Z _{ZK}	Maximum Zener Impedance @ I _{ZK}		
I _R	Reverse Leakage Current @ V _R		
V _R	Reverse Voltage		
I _F	Forward Current		
V _F	Forward Voltage @ I _F		
ΘV _Z	Maximum Temperature Coefficient of V _Z		
С	Max. Capacitance @V _R = 0 and f = 1 MHz		



TYPICAL CHARACTERISTICS

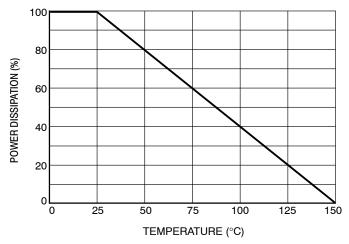


Figure 1. Steady State Power Derating

MM5ZxxxT1G Series, SZMM5ZxxxT1G Series

ELECTRICAL CHARACTERISTICS - Standard Tolerance Series

 $(T_A = 25^{\circ}C \text{ unless otherwise noted}, V_F = 0.9 \text{ V Max.} @ I_F = 10 \text{ mA for all types})$

Policy			,	V _{Z1} (V) @	D	V _{Z2} (V) @		Zener Impedance		Leakage Current				С	
MMSZ2VT1G/TSG		Device		(Note 1)		(No	te 1)		Z _{ZK} (۵ ا _{ZK}	I _R @	9 V _R			@ V _R = 0
MMSZ2V7TIG/TSG	Device*		Min	Nom	Max	Min	Max	Ω	Ω	mA	μА	Volts	Min	Max	pF
MMSZ3V3T1G/TSG	MM5Z2V4T1G/T5G	00	2.2	2.4	2.6	1.7	2.1	100	1000	1.0	50	1.0	-3.5	0	450
MMS23V3T1G/TSG 0.5 3.1 3.3 3.5 2.3 2.9 95 1000 1.0 5.5 1.0 -3.5 0 450 MMS23V9T1G/TSG AJ 3.7 3.9 4.2 2.9 3.5 90 1000 1.0 5.5 1.0 -3.5 0 450 MMS24V3T1G/TSG AJ 4.0 4.3 4.6 3.3 4 90 1000 1.0 3.1 0.3 0 450 450 MMS24V3T1G/TSG 0.9 4.4 4.7 5.0 3.7 4.7 80 800 1.0 2.0 -2.0 2.5 0.2 2.00 MMS25VSUT1G/TSG 0.0 5.8 6.2 6.0 6.6 10 10 1.0 1.0 2.0 2.2 2.5 2.0 MMS26VST1G/TSG 0.0 7.0 7.5 7.9 6.9 7.9 15 160 1.0 1.0 1.2 4.5 1.5 180	MM5Z2V7T1G/T5G	01	2.5	2.7	2.9	1.9	2.4	100	1000	1.0	20	1.0	-3.5	0	450
MMSZSVETIG/TSG 06 3.4 3.6 3.8 2.7 3.3 90 1000 1.0 5 1.0 -3.5 0 450 MMSZSVETIG/TSG AJ 3.7 3.9 4.2 2.9 3.5 90 1000 1.0 3 1.0 -3.5 0 450 MMSZSVETIG/TSG 08 4.0 4.3 4.6 3.3 4 90 1000 1.0 3 1.0 -3.5 0 450 MMSZSVETIG/TSG 09 4.4 4.7 5.0 3.7 4.7 80 800 1.0 1 2.0 -2.0 2.2 220 MMSZSVETIG/TSG 0C 5.8 6.2 6.0 5.0 6.6 10 100 1.0 1.0 1.0 0.4 2.0 2.5 2.0 MMSZVSVETIG/TSG 0F 6.4 6.8 7.2 6.3 7.2 15 160 1.0 0.7 5.0 2.5 3.0	MM5Z3V0T1G/T5G	02	2.8	3.0	3.2	2.1	2.7	100	1000	1.0	10	1.0	-3.5	0	450
MMSZ3V9T1G/TSG AJ 3.7 3.9 4.2 2.9 3.5 90 1000 1.0 3.0 4.0 4.3 4.6 3.3 4 90 1000 1.0 3.0 1.0 3.5 0 450 MMSZ4V7T1G/TSG 09 4.4 4.7 5.0 3.7 4.7 80 800 1.0 3.0 2.0 -3.5 0.2 220 2.0 -2.7 1.2 225 200 MMSZ5V1T1G/TSG 0 5.8 6.0 4.8 6 40 200 1.0 1 0 -2.0 2.5 2.0 2.2 2.0 -2.0 2.5 2.0 MSZ9VT1G/TSG 0 6.4 6.8 7.2 6.3 7.2 15 160 1.0 1.0 0.1 1.2 4.5 155 160 1.0 1.0 0.0 7.0 3.5 1.5 1.0 1.0 1.0 0.0 1.2 4.5 155 1.5 1.0 1	MM5Z3V3T1G/T5G	05	3.1	3.3	3.5	2.3	2.9	95	1000	1.0	5	1.0	-3.5	0	450
MMSZ4V3T1G/TSG	MM5Z3V6T1G/T5G	06	3.4	3.6	3.8	2.7	3.3	90	1000	1.0	5	1.0	-3.5	0	450
MMSZ4V7TIG/T5G 09 4.4 4.7 5.0 3.7 4.7 80 800 1.0 3 2.0 -3.5 0.2 260 MMSZ5V1TIG/T5G 0A 4.8 5.1 5.4 4.2 5.3 60 500 1.0 2 2.0 -2.7 1.2 225 MMSZ6VSTIG/T5G OC 5.2 5.6 6.0 4.8 6 40 200 1.0 1 2.0 -2.0 2.5 200 MMSZ6VSTIG/T5G OE 5.8 6.2 6.6 5.6 6.6 1.0 1.0 1.0 2 4.0 1.2 4.5 155 MM5Z6VSTIG/T5G OG 7.0 7.5 7.9 6.9 7.9 15 160 1.0 1 5.0 2.5 5.3 140 MM5Z9VTIG/T5G OH 7.7 8.2 8.7 7.6 8.7 15 160 1.0 0.1 8.0 4.5 8.0 130 <	MM5Z3V9T1G/T5G	AJ	3.7	3.9	4.2	2.9	3.5	90	1000	1.0	3	1.0	-3.5	0	450
MMSZSV1T1G/T5G OA 4.8 5.1 5.4 4.2 5.3 60 500 1.0 2 2.0 -2.7 1.2 225 MMSZSVGT1G/T5G OC 5.2 5.6 6.0 4.8 6 40 200 1.0 1.0 2.0 -2.0 2.5 200 MMSZ6VZT1G/T5G OE 5.8 6.2 6.6 5.6 6.6 10 100 1.0 3 4.0 0.4 3.7 185 MMSZ6VZT1G/T5G OF 6.4 6.8 7.2 6.9 7.9 15 160 1.0 1 1.2 4.5 155 MMSZ1VT1G/T5G OK 8.5 9.1 9.6 8.4 9.6 15 160 1.0 1.0 2.5 5.3 7.0 130 MMSZ1VT1G/T5G OK 8.5 9.1 19.6 8.4 9.6 15 160 1.0 1.0 8.0 4.5 8.0 130	MM5Z4V3T1G/T5G	08	4.0	4.3	4.6	3.3	4	90	1000	1.0	3	1.0	-3.5	0	450
MMSZSV6T1G/T5G OC 5.2 5.6 6.0 4.8 6 40 200 1.0 1 2.0 -2.0 2.5 200 MMSZ6V2T1G/T5G OE 5.8 6.2 6.6 5.6 6.6 10 100 1.0 3.0 4.0 0.4 3.7 185 MMSZ6V8T1G/T5G OF 6.4 6.8 7.2 6.9 7.9 15 160 1.0	MM5Z4V7T1G/T5G	09	4.4	4.7	5.0	3.7	4.7	80	800	1.0	3	2.0	-3.5	0.2	260
MMSZ6VZT1G/T5G	MM5Z5V1T1G/T5G	0A	4.8	5.1	5.4	4.2	5.3	60	500	1.0	2	2.0	-2.7	1.2	225
MMSZ6V8T1G/TSG OF 6.4 6.8 7.2 6.3 7.2 15 160 1.0 2 4.0 1.2 4.5 155 MMSZ7V5T1G/T5G OG 7.0 7.5 7.9 6.9 7.9 15 160 1.0 1.0 1.5 0.2 5.3 140 MMSZ8V2T1G/T5G OH 7.7 8.2 8.7 7.6 8.7 15 160 1.0 0.7 5.0 3.2 6.2 135 MMSZ1VT1G/T5G OK 8.5 9.1 9.6 8.4 9.6 15 160 1.0 0.1 8.0 4.5 8.0 130 MMSZ1VT1G/T5G OM 10.4 11 11.6 10.2 11.6 20 160 1.0 0.1 8.0 4.5 8.0 130 MMSZ1SVT1G/T5G OM 11.4 12.2 12.7 11.2 12.7 25 80 1.0 0.1 8.0 10 11 120<	MM5Z5V6T1G/T5G	0C	5.2	5.6	6.0	4.8	6	40	200	1.0	1	2.0	-2.0	2.5	200
MM6Z7V5T1G/T5G OG 7.0 7.5 7.9 6.9 7.9 15 160 1.0 1 5.0 2.5 5.3 140 MM5Z8V2T1G/T5G OH 7.7 8.2 8.7 7.6 8.7 15 160 1.0 0.7 5.0 3.2 6.2 135 MM5Z9V1T1G/T5G OK 8.5 9.1 9.6 8.4 9.6 15 160 1.0 0.2 7.0 3.8 7.0 130 MM5Z1VT1G/T5G OL 9.4 10 10.6 9.3 10.6 20 160 1.0 0.1 8.0 4.5 8.0 130 MM5Z12VT1G/T5G OM 11.4 12 12.7 11.2 12.7 25 80 1.0 0.1 8.0 6.0 10 130 MM5Z18VT1G/T5G OP 12.4 13.25 14.1 12.3 14 30 80 1.0 0.1 9.2 13 111 <t< td=""><td>MM5Z6V2T1G/T5G</td><td>0E</td><td>5.8</td><td>6.2</td><td>6.6</td><td>5.6</td><td>6.6</td><td>10</td><td>100</td><td>1.0</td><td>3</td><td>4.0</td><td>0.4</td><td>3.7</td><td>185</td></t<>	MM5Z6V2T1G/T5G	0E	5.8	6.2	6.6	5.6	6.6	10	100	1.0	3	4.0	0.4	3.7	185
MM5Z8V2T1G/T5G OH 7.7 8.2 8.7 7.6 8.7 15 160 1.0 0.7 5.0 3.2 6.2 138 MM5Z9V1T1G/T5G OK 8.5 9.1 9.6 8.4 9.6 15 160 1.0 0.2 7.0 3.8 7.0 130 MM5Z10VT1G/T5G OL 9.4 10 10.6 9.3 10.6 20 160 1.0 0.1 8.0 4.5 8.0 130 MM5Z12VT1G/T5G OM 11.4 12 12.7 11.2 12.7 25 80 1.0 0.1 8.0 6.0 10 130 MM5Z13VT1G/T5G OP 12.4 13.25 14.1 12.3 14 30 80 1.0 0.0 1.0 10.1 11 120 MM5Z18VT1G/T5G OT 14.3 15 15.8 13.7 15.5 30 80 1.0 0.05 12.1 14 105	MM5Z6V8T1G/T5G	0F	6.4	6.8	7.2	6.3	7.2	15	160	1.0	2	4.0	1.2	4.5	155
MM5Z9V1T1G/T5G OK 8.5 9.1 9.6 8.4 9.6 15 160 1.0 0.2 7.0 3.8 7.0 130 MM5Z10VT1G/T5G OL 9.4 10 10.6 9.3 10.6 20 160 1.0 0.1 8.0 4.5 8.0 130 MM5Z11VT1G/T5G OM 10.4 11 11.6 10.2 11.6 20 160 1.0 0.1 8.0 5.4 9.0 130 MM5Z12VT1G/T5G ON 11.4 12 12.7 11.2 12.7 25 80 1.0 0.1 8.0 6.0 10 130 MM5Z13VT1G/T5G OP 12.4 13.25 14.1 12.3 14 30 80 1.0 0.0 1.0 9.2 13 110 MM5Z16VT1G/T5G OU 15.3 16.2 17.1 15.2 17 40 80 1.0 0.05 12.6 12.4 16	MM5Z7V5T1G/T5G	0G	7.0	7.5	7.9	6.9	7.9	15	160	1.0	1	5.0	2.5	5.3	140
MM5Z10VT1G/T5G OL 9.4 10 10.6 9.3 10.6 20 160 1.0 0.1 8.0 4.5 8.0 130 MM5Z11VT1G/T5G OM 10.4 11 11.6 10.2 11.6 20 160 1.0 0.1 8.0 5.4 9.0 130 MM5Z12VT1G/T5G ON 11.4 12 12.7 11.2 12.7 25 80 1.0 0.1 8.0 6.0 10 130 MM5Z13VT1G/T5G OP 12.4 13.25 14.1 12.3 14 30 80 1.0 0.1 8.0 7.0 11 120 MM5Z16VT1G/T5G OU 15.3 16.2 17.1 15.2 17 40 80 1.0 0.05 11.2 10.4 14 105 MM5Z18VT1G/T5G OW 16.8 18 19.1 16.7 19 45 80 1.0 0.05 12.6 12.4 16	MM5Z8V2T1G/T5G	0H	7.7	8.2	8.7	7.6	8.7	15	160	1.0	0.7	5.0	3.2	6.2	135
MM5Z11VT1G/T5G OM 10.4 111 11.6 10.2 11.6 20 160 1.0 0.1 8.0 5.4 9.0 130 MM5Z12VT1G/T5G ON 11.4 12 12.7 11.2 12.7 25 80 1.0 0.1 8.0 6.0 10 130 MM5Z13VT1G/T5G OP 12.4 13.25 14.1 12.3 14 30 80 1.0 0.1 8.0 7.0 11 120 MM5Z16VT1G/T5G OT 14.3 15 15.8 13.7 15.5 30 80 1.0 0.05 10.5 9.2 13 110 MM5Z16VT1G/T5G OU 15.3 16.2 17.1 15.2 17 40 80 1.0 0.05 10.2 14 105 MM5Z18VT1G/T5G OW 16.8 18 19.1 16.7 19 45 80 1.0 0.05 11.2 14 18 85 <	MM5Z9V1T1G/T5G	0K	8.5	9.1	9.6	8.4	9.6	15	160	1.0	0.2	7.0	3.8	7.0	130
MM5Z12VT1G/T5G ON 11.4 12 12.7 11.2 12.7 25 80 1.0 0.1 8.0 6.0 10 130 MM5Z13VT1G/T5G OP 12.4 13.25 14.1 12.3 14 30 80 1.0 0.1 8.0 7.0 11 120 MM5Z16VT1G/T5G OT 14.3 15 15.8 13.7 15.5 30 80 1.0 0.05 10.5 9.2 13 110 MM5Z18VT1G/T5G OW 16.8 18 19.1 16.7 19 45 80 1.0 0.05 12.6 12.4 16 100 MM5Z2VT1G/T5G OZ 18.8 20 21.2 18.7 21.1 55 100 1.0 0.05 12.6 12.4 16 100 MM5Z2VT1G/T5G 10 20.8 22 23.3 20.7 25.5 70 120 1.0 0.05 16.8 18.4 22	MM5Z10VT1G/T5G	0L	9.4	10	10.6	9.3	10.6	20	160	1.0	0.1	8.0	4.5	8.0	130
MM5Z13VT1G/T5G OP 12.4 13.25 14.1 12.3 14 30 80 1.0 0.1 8.0 7.0 11 120 MM5Z15VT1G/T5G OT 14.3 15 15.8 13.7 15.5 30 80 1.0 0.05 10.5 9.2 13 110 MM5Z16VT1G/T5G OU 15.3 16.2 17.1 15.2 17 40 80 1.0 0.05 11.2 10.4 14 105 MM5Z18VT1G/T5G OW 16.8 18 19.1 16.7 19 45 80 1.0 0.05 12.6 12.4 16 100 MM5Z2VT1G/T5G OZ 18.8 20 21.2 18.7 21.1 55 100 1.0 0.05 14.4 18 85 MM5Z2VT1G/T5G 11 22.8 24.2 25.6 22.7 25.5 70 120 1.0 0.05 18.8 18.4 22 80	MM5Z11VT1G/T5G	OM	10.4	11	11.6	10.2	11.6	20	160	1.0	0.1	8.0	5.4	9.0	130
MM5Z15VT1G/T5G 0T 14.3 15 15.8 13.7 15.5 30 80 1.0 0.05 10.5 9.2 13 110 MM5Z16VT1G/T5G 0U 15.3 16.2 17.1 15.2 17 40 80 1.0 0.05 11.2 10.4 14 105 MM5Z18VT1G/T5G 0W 16.8 18 19.1 16.7 19 45 80 1.0 0.05 12.6 12.4 16 100 MM5Z22VT1G/T5G 0Z 18.8 20 21.2 18.7 21.1 55 100 1.0 0.05 14.0 14.4 18 85 MM5Z22VT1G/T5G 10 20.8 22 23.3 20.7 23.2 55 100 1.0 0.05 16.8 18.4 22 80 MM5Z27VT1G/T5G 11 22.8 24.2 25.6 22.7 25.5 70 120 1.0 0.05 18.9 21.4 2	MM5Z12VT1G/T5G	0N	11.4	12	12.7	11.2	12.7	25	80	1.0	0.1	8.0	6.0	10	130
MM5Z16VT1G/T5G OU 15.3 16.2 17.1 15.2 17 40 80 1.0 0.05 11.2 10.4 14 105 MM5Z18VT1G/T5G OW 16.8 18 19.1 16.7 19 45 80 1.0 0.05 12.6 12.4 16 100 MM5Z22VT1G/T5G OZ 18.8 20 21.2 18.7 21.1 55 100 1.0 0.05 14.0 14.4 18 85 MM5Z22VT1G/T5G 10 20.8 22 23.3 20.7 23.2 55 100 1.0 0.05 15.4 16.4 20 85 MM5Z24VT1G/T5G 11 22.8 24.2 25.6 22.7 25.5 70 120 1.0 0.05 16.8 18.4 22 80 MM5Z30VT1G/T5G 12 25.1 27 28.9 25 28.9 80 300 1.0 0.05 21.0 24.4 29	MM5Z13VT1G/T5G	0P	12.4	13.25	14.1	12.3	14	30	80	1.0	0.1	8.0	7.0	11	120
MM5Z18VT1G/T5G 0W 16.8 18 19.1 16.7 19 45 80 1.0 0.05 12.6 12.4 16 100 MM5Z20VT1G/T5G 0Z 18.8 20 21.2 18.7 21.1 55 100 1.0 0.05 14.0 14.4 18 85 MM5Z22VT1G/T5G 10 20.8 22 23.3 20.7 23.2 55 100 1.0 0.05 16.8 18.4 20 85 MM5Z24VT1G/T5G 11 22.8 24.2 25.6 22.7 25.5 70 120 1.0 0.05 16.8 18.4 22 80 MM5Z39VT1G/T5G 12 25.1 27 28.9 25 28.9 80 300 1.0 0.05 18.9 21.4 25.3 70 MM5Z39VT1G/T5G 18 31 33 35 30.8 35 80 300 1.0 0.05 23.2 27.4 33.4 </td <td>MM5Z15VT1G/T5G</td> <td>0T</td> <td>14.3</td> <td>15</td> <td>15.8</td> <td>13.7</td> <td>15.5</td> <td>30</td> <td>80</td> <td>1.0</td> <td>0.05</td> <td>10.5</td> <td>9.2</td> <td>13</td> <td>110</td>	MM5Z15VT1G/T5G	0T	14.3	15	15.8	13.7	15.5	30	80	1.0	0.05	10.5	9.2	13	110
MM5Z20VT1G/T5G OZ 18.8 20 21.2 18.7 21.1 55 100 1.0 0.05 14.0 14.4 18 85 MM5Z22VT1G/T5G 10 20.8 22 23.3 20.7 23.2 55 100 1.0 0.05 15.4 16.4 20 85 MM5Z24VT1G/T5G 11 22.8 24.2 25.6 22.7 25.5 70 120 1.0 0.05 16.8 18.4 22 80 MM5Z27VT1G/T5G 12 25.1 27 28.9 25 28.9 80 300 1.0 0.05 18.9 21.4 25.3 70 MM5Z30VT1G/T5G 14 28 30 32 27.8 32 80 300 1.0 0.05 21.0 24.4 29.4 70 MM5Z36VT1G/T5G 19 34 36 38 33.8 38 90 500 1.0 0.05 25.2 30.4 37.4 <td>MM5Z16VT1G/T5G</td> <td>0U</td> <td>15.3</td> <td>16.2</td> <td>17.1</td> <td>15.2</td> <td>17</td> <td>40</td> <td>80</td> <td>1.0</td> <td>0.05</td> <td>11.2</td> <td>10.4</td> <td>14</td> <td>105</td>	MM5Z16VT1G/T5G	0U	15.3	16.2	17.1	15.2	17	40	80	1.0	0.05	11.2	10.4	14	105
MM5Z22VT1G/T5G 10 20.8 22 23.3 20.7 23.2 55 100 1.0 0.05 15.4 16.4 20 85 MM5Z24VT1G/T5G 11 22.8 24.2 25.6 22.7 25.5 70 120 1.0 0.05 16.8 18.4 22 80 MM5Z27VT1G/T5G 12 25.1 27 28.9 25 28.9 80 300 1.0 0.05 18.9 21.4 25.3 70 MM5Z30VT1G/T5G 14 28 30 32 27.8 32 80 300 1.0 0.05 21.0 24.4 29.4 70 MM5Z33VT1G/T5G 18 31 33 35 30.8 35 80 300 1.0 0.05 23.2 27.4 33.4 70 MM5Z39VT1G/T5G 19 34 36 38 33.8 38 90 500 1.0 0.05 27.3 33.4 41.2	MM5Z18VT1G/T5G	OW	16.8	18	19.1	16.7	19	45	80	1.0	0.05	12.6	12.4	16	100
MM5Z24VT1G/T5G 11 22.8 24.2 25.6 22.7 25.5 70 120 1.0 0.05 16.8 18.4 22 80 MM5Z27VT1G/T5G 12 25.1 27 28.9 25 28.9 80 300 1.0 0.05 18.9 21.4 25.3 70 MM5Z30VT1G/T5G 14 28 30 32 27.8 32 80 300 1.0 0.05 21.0 24.4 29.4 70 MM5Z33VT1G/T5G 18 31 33 35 30.8 35 80 300 1.0 0.05 23.2 27.4 33.4 70 MM5Z36VT1G/T5G 19 34 36 38 33.8 38 90 500 1.0 0.05 25.2 30.4 37.4 70 MM5Z39VT1G/T5G 20 37 39 41 36.7 41 130 500 1.0 0.05 30.1 37.6 46.6	MM5Z20VT1G/T5G	0Z	18.8	20	21.2	18.7	21.1	55	100	1.0	0.05	14.0	14.4	18	85
MM5Z27VT1G/T5G 12 25.1 27 28.9 25 28.9 80 300 1.0 0.05 18.9 21.4 25.3 70 MM5Z30VT1G/T5G 14 28 30 32 27.8 32 80 300 1.0 0.05 21.0 24.4 29.4 70 MM5Z33VT1G/T5G 18 31 33 35 30.8 35 80 300 1.0 0.05 23.2 27.4 33.4 70 MM5Z36VT1G/T5G 19 34 36 38 33.8 38 90 500 1.0 0.05 25.2 30.4 37.4 70 MM5Z39VT1G/T5G 20 37 39 41 36.7 41 130 500 1.0 0.05 27.3 33.4 41.2 45 MM5Z43VT1G/T5G 21 40 43 46 39.7 46 150 500 1.0 0.05 30.1 37.6 46.6 <t< td=""><td>MM5Z22VT1G/T5G</td><td>10</td><td>20.8</td><td>22</td><td>23.3</td><td>20.7</td><td>23.2</td><td>55</td><td>100</td><td>1.0</td><td>0.05</td><td>15.4</td><td>16.4</td><td>20</td><td>85</td></t<>	MM5Z22VT1G/T5G	10	20.8	22	23.3	20.7	23.2	55	100	1.0	0.05	15.4	16.4	20	85
MM5Z30VT1G/T5G 14 28 30 32 27.8 32 80 300 1.0 0.05 21.0 24.4 29.4 70 MM5Z33VT1G/T5G 18 31 33 35 30.8 35 80 300 1.0 0.05 23.2 27.4 33.4 70 MM5Z36VT1G/T5G 19 34 36 38 33.8 38 90 500 1.0 0.05 25.2 30.4 37.4 70 MM5Z39VT1G/T5G 20 37 39 41 36.7 41 130 500 1.0 0.05 27.3 33.4 41.2 45 MM5Z43VT1G/T5G 21 40 43 46 39.7 46 150 500 1.0 0.05 30.1 37.6 46.6 40 MM5Z47VT1G/T5G 1A 44 47 50 43.7 50 170 500 1.0 0.05 32.9 42.0 51.8 4	MM5Z24VT1G/T5G	11	22.8	24.2	25.6	22.7	25.5	70	120	1.0	0.05	16.8	18.4	22	80
MM5Z33VT1G/T5G 18 31 33 35 30.8 35 80 300 1.0 0.05 23.2 27.4 33.4 70 MM5Z36VT1G/T5G 19 34 36 38 33.8 38 90 500 1.0 0.05 25.2 30.4 37.4 70 MM5Z39VT1G/T5G 20 37 39 41 36.7 41 130 500 1.0 0.05 27.3 33.4 41.2 45 MM5Z43VT1G/T5G 21 40 43 46 39.7 46 150 500 1.0 0.05 32.3 37.6 46.6 40 MM5Z47VT1G/T5G 1A 44 47 50 43.7 50 170 500 1.0 0.05 32.9 42.0 51.8 40 MM5Z51VT1G*** 1C 48 51 54 47.6 54 180 500 1.0 0.05 35.7 46.6 57.2 40 MM5Z62VT1G*** 1D 52 56 60 51.5 60	MM5Z27VT1G/T5G	12	25.1	27	28.9	25	28.9	80	300	1.0	0.05	18.9	21.4	25.3	70
MM5Z36VT1G/T5G 19 34 36 38 33.8 38 90 500 1.0 0.05 25.2 30.4 37.4 70 MM5Z39VT1G/T5G 20 37 39 41 36.7 41 130 500 1.0 0.05 27.3 33.4 41.2 45 MM5Z43VT1G/T5G 21 40 43 46 39.7 46 150 500 1.0 0.05 30.1 37.6 46.6 40 MM5Z47VT1G/T5G 1A 44 47 50 43.7 50 170 500 1.0 0.05 32.9 42.0 51.8 40 MM5Z51VT1G*** 1C 48 51 54 47.6 54 180 500 1.0 0.05 35.7 46.6 57.2 40 MM5Z68VT1G*** 1D 52 56 60 51.5 60 200 500 1.0 0.05 39.2 52.2 63.8 40 MM5Z68VT1G*** 1E 58 62 66 57.4 66	MM5Z30VT1G/T5G	14	28	30	32	27.8	32	80	300	1.0	0.05	21.0	24.4	29.4	70
MM5Z39VT1G/T5G 20 37 39 41 36.7 41 130 500 1.0 0.05 27.3 33.4 41.2 45 MM5Z43VT1G/T5G 21 40 43 46 39.7 46 150 500 1.0 0.05 30.1 37.6 46.6 40 MM5Z47VT1G/T5G 1A 44 47 50 43.7 50 170 500 1.0 0.05 32.9 42.0 51.8 40 MM5Z51VT1G*** 1C 48 51 54 47.6 54 180 500 1.0 0.05 35.7 46.6 57.2 40 MM5Z66VT1G*** 1D 52 56 60 51.5 60 200 500 1.0 0.05 39.2 52.2 63.8 40 MM5Z68VT1G*** 1E 58 62 66 57.4 66 215 500 1.0 0.05 47.6 65.6 79.8 3	MM5Z33VT1G/T5G	18	31	33	35	30.8	35	80	300	1.0	0.05	23.2	27.4	33.4	70
MM5Z43VT1G/T5G 21 40 43 46 39.7 46 150 500 1.0 0.05 30.1 37.6 46.6 40 MM5Z47VT1G/T5G 1A 44 47 50 43.7 50 170 500 1.0 0.05 32.9 42.0 51.8 40 MM5Z51VT1G*** 1C 48 51 54 47.6 54 180 500 1.0 0.05 35.7 46.6 57.2 40 MM5Z66VT1G*** 1D 52 56 60 51.5 60 200 500 1.0 0.05 39.2 52.2 63.8 40 MM5Z62VT1G*** 1E 58 62 66 57.4 66 215 500 1.0 0.05 43.4 58.8 71.6 35 MM5Z68VT1G*** 1F 64 68 72 63.4 72 240 500 1.0 0.05 47.6 65.6 79.8 35	MM5Z36VT1G/T5G	19	34	36	38	33.8	38	90	500	1.0	0.05	25.2	30.4	37.4	70
MM5Z47VT1G/T5G 1A 44 47 50 43.7 50 170 500 1.0 0.05 32.9 42.0 51.8 40 MM5Z51VT1G*** 1C 48 51 54 47.6 54 180 500 1.0 0.05 35.7 46.6 57.2 40 MM5Z56VT1G*** 1D 52 56 60 51.5 60 200 500 1.0 0.05 39.2 52.2 63.8 40 MM5Z68VT1G*** 1E 58 62 66 57.4 66 215 500 1.0 0.05 43.4 58.8 71.6 35 MM5Z68VT1G*** 1F 64 68 72 63.4 72 240 500 1.0 0.05 47.6 65.6 79.8 35	MM5Z39VT1G/T5G	20	37	39	41	36.7	41	130	500	1.0	0.05	27.3	33.4	41.2	45
MM5Z51VT1G*** 1C 48 51 54 47.6 54 180 500 1.0 0.05 35.7 46.6 57.2 40 MM5Z56VT1G*** 1D 52 56 60 51.5 60 200 500 1.0 0.05 39.2 52.2 63.8 40 MM5Z62VT1G*** 1E 58 62 66 57.4 66 215 500 1.0 0.05 43.4 58.8 71.6 35 MM5Z68VT1G*** 1F 64 68 72 63.4 72 240 500 1.0 0.05 47.6 65.6 79.8 35	MM5Z43VT1G/T5G	21	40	43	46	39.7	46	150	500	1.0	0.05	30.1	37.6	46.6	40
MM5Z56VT1G*** 1D 52 56 60 51.5 60 200 500 1.0 0.05 39.2 52.2 63.8 40 MM5Z62VT1G*** 1E 58 62 66 57.4 66 215 500 1.0 0.05 43.4 58.8 71.6 35 MM5Z68VT1G*** 1F 64 68 72 63.4 72 240 500 1.0 0.05 47.6 65.6 79.8 35	MM5Z47VT1G/T5G	1A	44	47	50	43.7	50	170	500	1.0	0.05	32.9	42.0	51.8	40
MM5Z62VT1G** 1E 58 62 66 57.4 66 215 500 1.0 0.05 43.4 58.8 71.6 35 MM5Z68VT1G** 1F 64 68 72 63.4 72 240 500 1.0 0.05 47.6 65.6 79.8 35	MM5Z51VT1G**	1C	48	51	54	47.6	54	180	500	1.0	0.05	35.7	46.6	57.2	40
MM5Z68VT1G** 1F 64 68 72 63.4 72 240 500 1.0 0.05 47.6 65.6 79.8 35	MM5Z56VT1G**	1D	52	56	60	51.5	60	200	500	1.0	0.05	39.2	52.2	63.8	40
	MM5Z62VT1G**	1E	58	62	66	57.4	66	215	500	1.0	0.05	43.4	58.8	71.6	35
MM5Z75VT1G**	MM5Z68VT1G**	1F	64	68	72	63.4	72	240	500	1.0	0.05	47.6	65.6	79.8	35
	MM5Z75VT1G**	1G	70	75	79	69.4	79	255	500	1.0	0.05	52.5	73.4	88.6	35

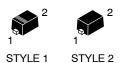
Product parametric performance is indicated in the Electrical Characteristics for the listed test conditions, unless otherwise noted. Product performance may not be indicated by the Electrical Characteristics if operated under different conditions.

1. I_{ZT1} = 5 mA: 2.4 to 24 V, I_{ZT1} = 2 mA: 27 to 75 V; I_{ZT2} = 1 mA: 2.4 to 24 V, I_{ZT2} = 0.5 mA: 27 to 75 V.

2. Zener voltage is measured with a pulse test current I_Z at an ambient temperature of 25°C.

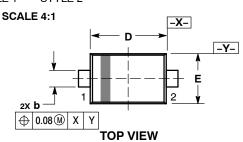
*Includes SZ-prefix devices where applicable.

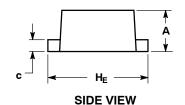
^{**}Contact Sales.

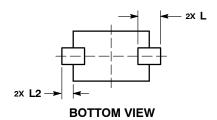


SOD-523 CASE 502-01 ISSUE E

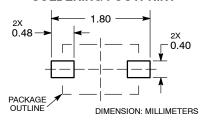
DATE 28 SEP 2010







RECOMMENDED SOLDERING FOOTPRINT*



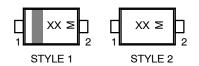
*For additional information on our Pb-Free strategy and soldering details, please download the ON Semiconductor Soldering and Mounting Techniques Reference Manual, SOLDERRM/D.

NOTES:

- DIMENSIONING AND TOLERANCING PER ASME Y14.5M, 1994.
- CONTROLLING DIMENSION: MILLIMETERS.
 MAXIMUM LEAD THICKNESS INCLUDES LEAD FINISH. MINIMUM LEAD THICKNESS IS THE MINIMUM THICKNESS OF BASE MATERIAL
- DIMENSIONS D AND E DO NOT INCLUDE MOLD FLASH, PRO-TRUSIONS, OR GATE BURRS.

	MILLIMETERS						
DIM	MIN NOM MAX						
Α	0.50	0.60	0.70				
b	0.25	0.30	0.35				
С	0.07	0.14	0.20				
D	1.10	1.20	1.30				
E	0.70	0.80	0.90				
HE	1.50	1.60	1.70				
L	0.30 REF						
L2	0.15	0.20	0.25				

GENERIC MARKING DIAGRAM*



XX = Specific Device Code Date Code

*This information is generic. Please refer to device data sheet for actual part marking. Pb-Free indicator, "G" or microdot " ■", may or may not be present.

STYLE 2: NO POLARITY STYLE 1: PIN 1. CATHODE (POLARITY BAND) 2. ANODE

DOCUMENT NUMBER:	98AON11524D	Electronic versions are uncontrolled except when accessed directly from the Document Repository. Printed versions are uncontrolled except when stamped "CONTROLLED COPY" in red.		
DESCRIPTION:	SOD-523		PAGE 1 OF 1	

ON Semiconductor and (III) are trademarks of Semiconductor Components Industries, LLC dba ON Semiconductor or its subsidiaries in the United States and/or other countries. ON Semiconductor reserves the right to make changes without further notice to any products herein. ON Semiconductor makes no warranty, representation or guarantee regarding the suitability of its products for any particular purpose, nor does ON Semiconductor assume any liability arising out of the application or use of any product or circuit, and specifically disclaims any and all liability, including without limitation special, consequential or incidental damages. ON Semiconductor does not convey any license under its patent rights nor the rights of others.

onsemi, Onsemi, and other names, marks, and brands are registered and/or common law trademarks of Semiconductor Components Industries, LLC dba "onsemi" or its affiliates and/or subsidiaries in the United States and/or other countries. onsemi owns the rights to a number of patents, trademarks, copyrights, trade secrets, and other intellectual property. A listing of onsemi's product/patent coverage may be accessed at www.onsemi.com/site/pdf/Patent-Marking.pdf. Onsemi reserves the right to make changes at any time to any products or information herein, without notice. The information herein is provided "as-is" and onsemi makes no warranty, representation or guarantee regarding the accuracy of the information, product features, availability, functionality, or suitability of its products for any particular purpose, nor does onsemi assume any liability arising out of the application or use of any product or circuit, and specifically disclaims any and all liability, including without limitation special, consequential or incidental damages. Buyer is responsible for its products and applications using onsemi products, including compliance with all laws, regulations and safety requirements or standards, regardless of any support or applications information provided by onsemi. "Typical" parameters which may be provided in onsemi data sheets and/or specifications can and do vary in different applications and actual performance may vary over time. All operating parameters, including "Typicals" must be validated for each customer application by customer's technical experts. onsemi does not convey any license under any of its intellectual property rights nor the rights of others. onsemi products are not designed, intended, or authorized for use as a critical component in life support systems or any FDA class 3 medical devices with a same or similar classification in a foreign jurisdiction or any devices intended for implantation in the human body. Should Buyer purchase

ADDITIONAL INFORMATION

TECHNICAL PUBLICATIONS:

 $\textbf{Technical Library:} \ \underline{www.onsemi.com/design/resources/technical-documentation}$

onsemi Website: www.onsemi.com

ONLINE SUPPORT: www.onsemi.com/support

For additional information, please contact your local Sales Representative at

www.onsemi.com/support/sales