Vishay General Semiconductor

Enhanced isoCink+[™] Bridge Rectifiers



www.vishay.com

LINKS TO ADDITIONAL RESOURCES



PRIMARY CHARACTERISTICS					
I _{F(AV)}	25 A				
V _{RRM}	600 V, 800 V				
I _{FSM}	300 A				
I _R	5 µA				
V _F at I _F = 12.5 A	0.87 V				
T _J max.	175 °C				
Package	BU				
Circuit configurations	In-line				

FEATURES

- UL recognition file number E312394
- Thin single in-line package
- Superior thermal conductivity
- Glass passivated chip junction
- Solder dip 275 °C max. 10 s, per JESD 22-B106
- Material categorization: for definitions of compliance please see <u>www.vishay.com/doc?99912</u>

TYPICAL APPLICATIONS

General purpose use in AC/DC bridge full wave rectification for switching power supply, home appliances and white-goods applications.

MECHANICAL DATA

Case: BU

Molding compound meets UL 94 V-0 flammability rating Base P/N-E3 - RoHS-compliant, industrial grade

Base P/N-M3 - halogen-free, RoHS-compliant, and industrial grade

Terminals: matte tin plated leads, solderable per J-STD-002 and JESD 22-B102

E3 and M3 suffix meet JESD 201 class 1A whisker test

Polarity: as marked on body

Mounting Torque: 10 cm-kg (8.8 inches-lbs) max. **Recommended Torque:** 5.7 cm-kg (5 inches-lbs)

MAXIMUM RATINGS (T _A = 25 °C unless otherwise noted)						
PARAMETER		SYMBOL	BU25H06	BU25H08	UNIT	
Maximum repetitive peak reverse voltage			600	800	V	
Average rectified forward current (Fig. 1, 2)	$T_{C} = 60 \ ^{\circ}C \ ^{(1)}$		25		A	
	T _A = 25 °C ⁽²⁾	IO	3.5			
Non-repetitive peak forward surge current, 8.3 ms single sine-wave, $T_J = 25 \degree C$		I _{FSM}	300		А	
Rating for fusing (t < 8.3 ms) T_J = 25 °C		l ² t	373		A ² s	
Operating junction and storage temperature range		T _J , T _{STG}	-55 to +175		°C	

Notes

 $^{(1)}\,$ With 60 W air cooled heatsink

⁽²⁾ Without heatsink, free air



HALOGEN

FREE



Vishay General Semiconductor

ELECTRICAL CHARACTERISTICS ($T_A = 25 \text{ °C}$ unless otherwise noted)							
PARAMETER	TEST CONDITIONS		SYMBOL	TYP.	MAX.	UNIT	
Maximum instantaneous forward voltage per diode ⁽¹⁾	I _F = 12.5 A	T _A = 25 °C T _A = 125 °C	V _F	0.97	1.05	V	
		T _A = 125 °C		0.87	0.95		
Maximum reverse current per diode	rated V _R	T _A = 25 °C	- I _R	-	5.0	μA	
		T _A = 125 °C		120	350		
Typical junction capacitance per diode	4.0 V, 1 MHz		CJ	125	-	pF	

Note

⁽¹⁾ Pulse test: 300 µs pulse width, 1 % duty cycle

THERMAL CHARACTERISTICS ($T_A = 25 \text{ °C}$ unless otherwise noted)					
PARAMETER	SYMBOL	BU25H06	BU25H08	UNIT	
Typical thermal resistance	R _{0JC} ⁽¹⁾	2.5		°C/W	
	R _{θJA} ⁽²⁾	24			

Notes

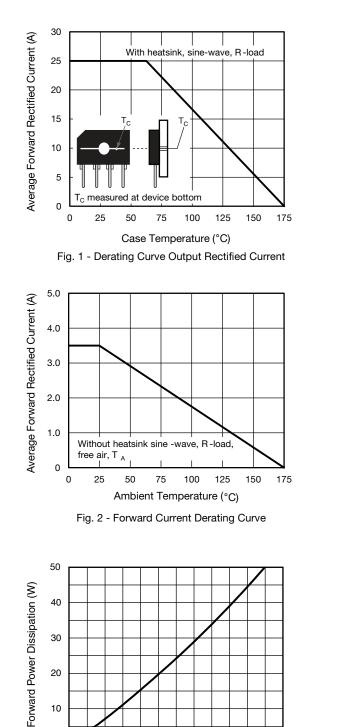
⁽¹⁾ With 60 W air cooled heatsink

⁽²⁾ Without heatsink, free air

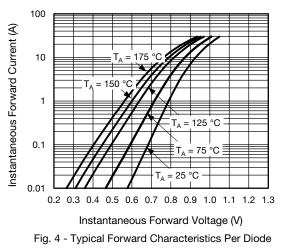
ORDERING INFORMATION (Example)							
PREFERRED P/N	UNIT WEIGHT (g)	PREFERRED PACKAGE CODE BASE QUANTI		DELIVERY MODE			
BU25H06-E3/P	4.84	Р	20	Tube			
BU25H06-E3/A	4.84	A	250	Paper tray			
BU25H06-M3/P	4.84	Р	20	Tube			

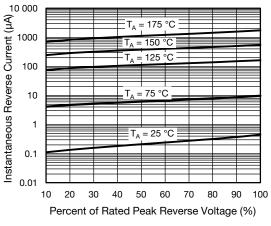


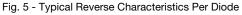
RATINGS AND CHARACTERISTICS CURVES ($T_A = 25$ °C unless otherwise specified)

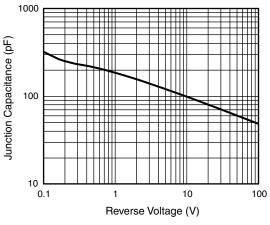


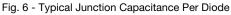
www.vishay.com











Revision: 25-Mar-2021

0

0

5

10

15

Average Forward Current (A)

Fig. 3 - Forward Power Dissipation

20

25

30

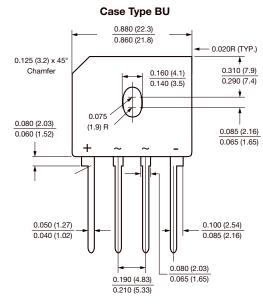
Document Number: 87650

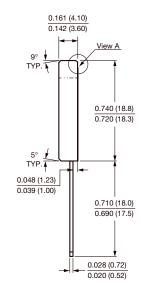
For technical questions within your region: <u>DiodesAmericas@vishay.com</u>, <u>DiodesAsia@vishay.com</u>, <u>DiodesEurope@vishay.com</u> THIS DOCUMENT IS SUBJECT TO CHANGE WITHOUT NOTICE. THE PRODUCTS DESCRIBED HEREIN AND THIS DOCUMENT ARE SUBJECT TO SPECIFIC DISCLAIMERS, SET FORTH AT <u>www.vishay.com/doc?91000</u>

Vishay General Semiconductor

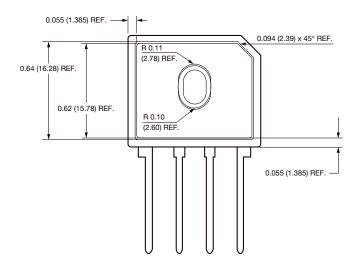
www.vishay.com

PACKAGE OUTLINE DIMENSIONS in inches (millimeters)





Polarity shown on front side of case, positive lead beveled corner





Vishay

Disclaimer

ALL PRODUCT, PRODUCT SPECIFICATIONS AND DATA ARE SUBJECT TO CHANGE WITHOUT NOTICE TO IMPROVE RELIABILITY, FUNCTION OR DESIGN OR OTHERWISE.

Vishay Intertechnology, Inc., its affiliates, agents, and employees, and all persons acting on its or their behalf (collectively, "Vishay"), disclaim any and all liability for any errors, inaccuracies or incompleteness contained in any datasheet or in any other disclosure relating to any product.

Vishay makes no warranty, representation or guarantee regarding the suitability of the products for any particular purpose or the continuing production of any product. To the maximum extent permitted by applicable law, Vishay disclaims (i) any and all liability arising out of the application or use of any product, (ii) any and all liability, including without limitation special, consequential or incidental damages, and (iii) any and all implied warranties, including warranties of fitness for particular purpose, non-infringement and merchantability.

Statements regarding the suitability of products for certain types of applications are based on Vishay's knowledge of typical requirements that are often placed on Vishay products in generic applications. Such statements are not binding statements about the suitability of products for a particular application. It is the customer's responsibility to validate that a particular product with the properties described in the product specification is suitable for use in a particular application. Parameters provided in datasheets and / or specifications may vary in different applications and performance may vary over time. All operating parameters, including typical parameters, must be validated for each customer application by the customer's technical experts. Product specifications do not expand or otherwise modify Vishay's terms and conditions of purchase, including but not limited to the warranty expressed therein.

Except as expressly indicated in writing, Vishay products are not designed for use in medical, life-saving, or life-sustaining applications or for any other application in which the failure of the Vishay product could result in personal injury or death. Customers using or selling Vishay products not expressly indicated for use in such applications do so at their own risk. Please contact authorized Vishay personnel to obtain written terms and conditions regarding products designed for such applications.

No license, express or implied, by estoppel or otherwise, to any intellectual property rights is granted by this document or by any conduct of Vishay. Product names and markings noted herein may be trademarks of their respective owners.