

216SP Series, 5×20 mm, Fast-Acting Fuse





Agency Approvals

Agency	Agency File Number	Ampere Range			
PSE	NBK080205-E10480B NBK250702-E10480F	1A – 5A 6.3A – 10A			
Cec	CQC10012049970	1A – 10A			
	SU05001-11001A SU05001-11002A	1A – 2.5A 3.15A – 6.3A			
c FL °us	E10480	1A – 10A			
⊕ ;	29862	1A – 10A			
Ô ^V E	40013834	1 – 6.3A			
	J50248090	8A, 10A			
Œ	N/A	1A – 10A			

Additional Information







Resources



Samples

Description

The 216SP Series is a 5×20mm fast-acting ceramic body cartridge fuse designed to IEC specification.

Features

- Designed to International Electrotechnical Commission (IEC) Standards for use globally
- Fast-Acting fuses • RoHS compliant and

Meets the IEC 60127-2,

Sheet 1 specification for

- High breaking capacity
- lead-free

Applications

Used as supplementary protection in appliance or utilization equipment to provide individual protection for components or internal circuits.

Electrical Characteristics for Series

% of Ampere Rating	Ampere Rating	Opening Time		
	1A – 4A	30 minutes, Maximum		
210%	5A – 6.3A	30 minutes, Maximum		
	8A – 10A	30 minutes, Maximum		
	1A – 4A	0.01 sec, Min.; 2 sec. Max.		
275%	5A – 6.3A	0.01 sec, Min.; 3 sec. Max.		
	8A – 10A	0.04 sec., Min.; 20 sec. Max.		
	1A – 4A	.003 sec., Min.; 0.3 sec. Max.		
400%	5A – 6.3A	.003 sec., Min.; 0.3 sec. Max.		
	8A – 10A	.01 sec, Min.; 1.0 sec. Max.		
	1A – 4A	.02 seconds, Maximum		
1000%	5A – 6.3A	.02 seconds, Maximum		
	8A – 10A	.03 sec.onds, Maximum		

Electrical Characteristic Specifications by Item

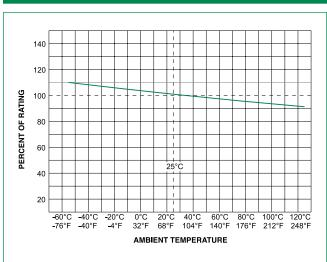
				Nominal		Maximum	Maximum	Agency Approvals							
Amp Code	Amp Rating	Voltage Rating	Interrupting Rating	Resistance Cold Ohms (Ohms)	Nominal Melting I²t (A² sec)	Voltage Drop at Rated Current (mV)	Power Dissapation at 1.5In (W)	PSE	@		c FL us	® ;		<u></u>	Œ
001.	1	250		0.2370	0.18000	1000	2.5	х	х	х	×	х	х		х
01.6	1.6	250		0.1112	1.00500	600	4	х	х	х	x	х	х		х
002.	2	250		0.0764	1.87000	500	4	х	х	х	x	х	x		х
02.5	2.5	250		0.0584	3.67200	400	4	x	х	х	x	х	x		X
3.15	3.15	250	1500 A @	0.0368	6.70000	350	4	×	х	х	х	х	×		х
004.	4	250	250 VAC	0.0247	14.99500	300	4	х	х	х	×	х	х		х
005.	5	250		0.0183	27.46000	250	4	х	х	х	х	х	х		х
06.3	6.3	250		0.0137	56.43000	200	4	х	х	х	×	х	×		х
008.	8	250		0.0123	64.31500	200	4	Х	х		×	Х		Х	х
010.	10	250		0.0079	154.34000	200	4	х	х		×	х		х	х

I2t test at 10x rated current

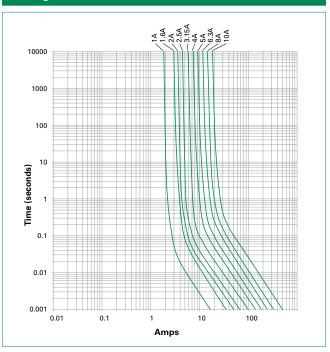
Axial Lead & Cartridge Fuses

5×20 mm > Fast-Acting Fuse > 216SP Series

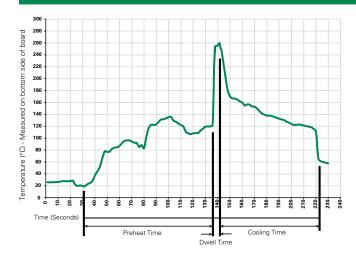
Temperature Re-rating Curve



Average Time Current Curves



Soldering Parameters - Wave Soldering



Recommended Process Parameters:

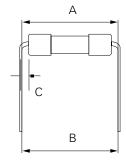
Wave Parameter	Lead-Free Recommendation			
Preheat: (Depends on Flux Activation Temperature)	(Typical Industry Recommendation)			
Temperature Minimum:	100°C			
Temperature Maximum:	150°C			
Preheat Time:	60-180 seconds			
Solder Pot Temperature:	260°C Maximum			
Solder DwellTime:	2-5 seconds			

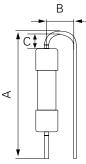
Recommended Hand-Solder Parameters:

Solder Iron Temperature: 350°C +/- 5°C Heating Time: 5 seconds max.

Note: These devices are not recommended for IR or Convection Reflow process.

Different values of A and B available, please contact the Littelfuse sales representative in your region:





For the pigtailed fuse, please follow the recommendations below for axial lead forming and mounting into PCB:

Lead forming:

The distance C between cap flat surface and axial lead shall be greater than 1.0 mm.

PCB mounting:

According to the standard of IPC-A-610, the distance between PCB and fuse cap is recommended to be a minimum of 1.5 mm.

Axial Lead & Cartridge Fuses

5×20 mm > Fast-Acting Fuse > 216SP Series

Part Numbering System

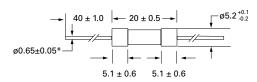
Product Characteristics

Materials	Body: Ceramic Cap: Nickel-plated Brass Leads: Tin-plated Copper
Terminal Strength	MIL-STD-202, Method 211, Test Condition A
Solderability	MIL-STD-202 Method 208
Product Marking	Cap 1: Brand logo, current and voltage ratings Cap 2: Agency approval marks

Operating Temperature	-55°C to +125°C
Thermal Shock	MIL-STD-202, Method 107, Test Condition B (5 cycles, –65°C to +125°C)
Vibration	MIL-STD-202, Method 201
Humidity	MIL-STD-202, Method 103, Test Condition A (High RH (95%) and elevated temp (40°C) for 240 hours)
Salt Spray	MIL-STD-202, Method 101, Test Condition B

Dimensions

All dimensions in mm



Notes

Series Current Rating Code Refer to Amp Code column of Electrical Characteristics Table Quantity Code M = 1000 Packaging Code Lead-Free Single-Cap Pigtail Option Codes E : Axial Leaded Fuse

0216 xxxx M X E SP P

Packaging

Packaging Option	Packaging Specification	Quantity	Packaging Code	Reel Size	
	2169	SP Series			
Bulk	N/A	1000	MXE	N/A	

^{*} Ratings 8A and 10A have 0.8 ± 0.05 diameter lead.