

Multilayer Low Pass Filter

For 2400-2500MHz

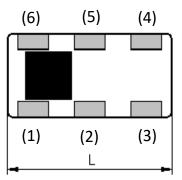
DEA Series 1.6x0.8mm [EIA 0603] TYPE

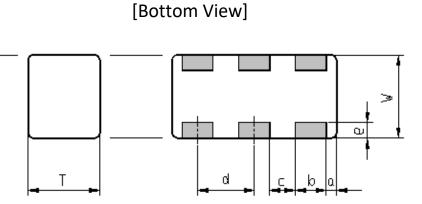
P/N: DEA162500LT-5033F1

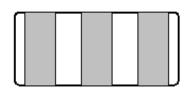
DEA162500LT-5033F1

SHAPES AND DIMENSIONS

[Top View]







Dimensions (mm)

Billio	1010110	()					
L	W	Т	а	b	C	d	е
1.60	0.80	0.60	0.10	0.30	0.25	0.55	0.15
+/-0.10	+/-0.10	+/-0.10	+/-0.10	+/-0.10	+/-0.10	+/-0.10	+/-0.10

Terminal functions

(1)	GND			
(2)	Input Port			
(3)	GND			
(4)	GND			
(5)) Output Port			

(6)	GND
-----	-----

TEMPERATURE RANGE

Operating temperature	Storage temperature			
–40 to +85 °C	–40 to +85 °C			

DEA162500LT-5033F1

ELECTRICAL CHARACTERISTICS

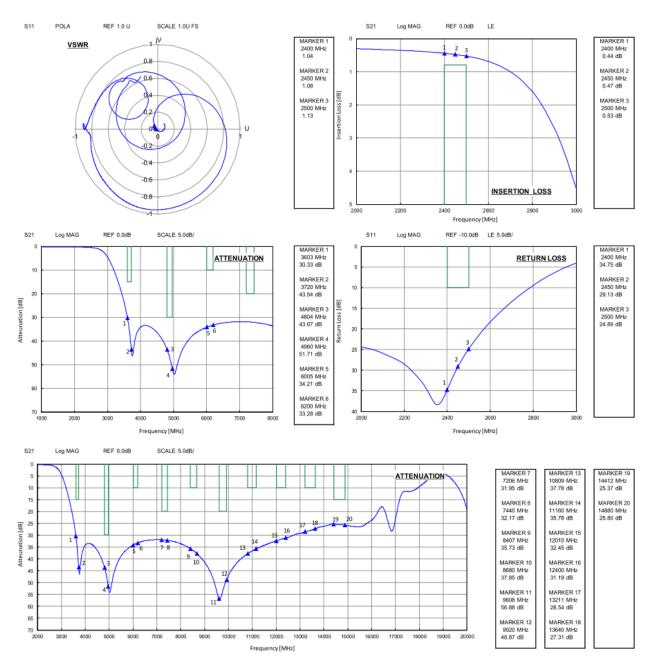
(Measurement)

Parameter	Frequency (MHz)			TDK Spec		
Farameter	Freque	псу		Min.	Тур.	Max.
Insertion Loss (dB)	2400	to	2500	-	0.53	0.80
				1		
VSWR	2400	to	2500	-	1.13	2.0
				1		
Attenuation (dB)	3603	to	3720	15	30	-
	4804	to	4960	30	43	-
	6005	to	6200	10	33	-
	7206	to	7440	20	31	-
	8407	to	8680	10	35	-
	9608	to	9920	20	48	-
	10809	to	11160	10	35	-
	12010	to	12400	10	31	-
	13211	to	13640	10	27	-
	14412	to	14880	15	25	-
Characteristic Impedance (ohm)				50	(Nomi	nal)

Ta = +25+/-5°C

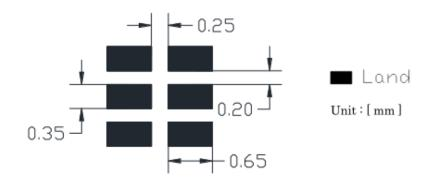
DEA162500LT-5033F1

FREQUENCY CHARACTERISTICS



DEA162500LT-5033F1

RECOMMENDED LAND PATTERN

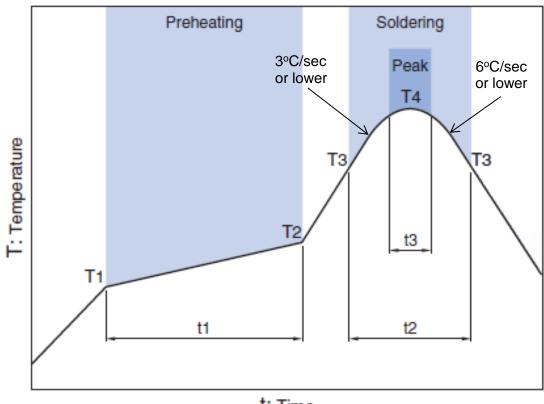


ENVIRONMENT INFORMATION

RoHS Statement RoHS Compliance

DEA162500LT-5033F1

RECOMMENDED REFLOW PROFILE



ŧ٠	Time	
ι.	nme	

Preheating			Soldering				
Fleneating		Critical zon	e (T3 to T4)	Peak			
Temp.		Time	Temp.	Time	Temp. Time		
T1	T2	t1	T3	t2	T4	t3 *	
150°C	200°C	60 to 120sec	217°C	60 to 120sec	240 to 260°C	30 sec Max	

* t3 : Time within 5°C of actual peak temperature The maximum number of reflow is 3.

Note: Lead free solder is recommended. Recommended solder is Sn-3.0Ag-0.5Cu. (M705 by Senju Metal Industry)

REMINDERS FOR USING THESE PRODUCTS

Before using these products, be sure to request the delivery specifications.

SAFETY REMINDERS

Please pay sufficient attention to the warnings for safe designing when using these products.

▲ REMINDERS

The products listed on this catalog are intended for use in general electronic equipment (AV equipment, telecommunications equipment, home appliances, amusement equipment, computer equipment, personal equipment, office equipment, measurement equipment, industrial robots) under a normal operation and use condition.

The products are not designed or warranted to meet the requirements of the applications listed below, whose performance and/or quality require a more stringent level of safety or reliability, or whose failure, malfunction or trouble could cause serious damage to society, person or property.

Please understand that we are not responsible for any damage or liability caused by use of the products in any of the applications below or for any other use exceeding the range or conditions set forth in this catalog.

- (1) Aerospace/Aviation equipment
- (2) Transportation equipment (cars, electric trains, ships, etc.)
- (3) Medical equipment
- (4) Power-generation control equipment
- (5) Atomic energy-related equipment
- (6) Seabed equipment
- (7) Transportation control equipment

- (8) Public information-processing equipment
- (9) Military equipment
- (10) Electric heating apparatus, burning equipment
- (11) Disaster prevention/crime prevention equipment
- (12) Safety equipment
- (13) Other applications that are not considered general-purpose applications

When using this product in general-purpose applications, you are kindly requested to take into consideration securing protection circuit/ equipment or providing backup circuits, etc., to ensure higher safety.

• All specifications are subject to change without notice.

[•] Before using these products, be sure to request the delivery specifications.